

Handbook for registering officers

for marriage in Britain Yearly Meeting of the Religious Society of Friends (Quakers)



Contents

Introduction

Glossary of terms

1. The meaning of Quaker marriage

2. The application process

- 2.1 The first meeting with the registering officer
- 2.2 Form A the initial application
- 2.3 Form B/C for applicants not in membership of the Society of Friends
- 2.4 Form D granting of permission of non-members (couples in England and Wales only)
- 2.5 Form E Public notice of intention
- 2.6 Form F Request for appointment of a meeting for worship for marriage
- 2.7 Obtaining the legal/civil authority to marry
 - 2.7.1 Marriage in England and Wales
 - 2.7.2 Marriage in Scotland
 - 2.7.3 The authorities for marriage
- 2.8 Form G Public notice of the meeting for worship for marriage

3. The meeting for worship

4. The declaration

5. Recording of the marriage

- 5.1 The Quaker certificate
- 5.2 The legal registers
 - 5.2.1 General guidance (England and Wales)
 - 5.2.2 Completion of the register (England and Wales)
 - 5.2.3 The certified copy (England and Wales)
 - 5.2.4 General guidance (Scotland)
- 5.3 Form H The certificate of accomplishment

6. Appointment and role of registering officers

- 6.1 Appointment of a registering officer
- 6.2 Appointment of assistant or deputy registering officer
- 6.3 Role of the registering officer

6.3.1 Other tasks that may be required of the registering officer

7. Returns and registers

- 7.1 Marriage extracts
- 7.2 Retention of Quaker paperwork
- 7.3 Correction of a mistake in an entry in the marriage register
- 7.4 Care of marriage registers
- 7.5 Certified copies of an entry in the register
- 7.6 Quarterly returns: England and Wales

8. Legal framework

- 8.1 Summary of procedure: England and Wales
 - 8.1.1 Civil partnership conversions
- 8.2 Summary of procedure: Scotland
 - 8.2.1 Civil partnership conversions
- 8.3 Isle of Man
- 8.4 Channel Islands
- 8.5 Northern Ireland

9. Quaker same-sex marriages 2009-2014

10. The role of the superintendent registrar (England and Wales) and district registrar (Scotland)

- 10.1 England and Wales
- 10.2 Scotland
- 10.3 Wording on forms and civil certificates

Appendix A

Appendix B: Quaker same-sex weddings

11. Time and place of the meeting for worship

11.1 Marriage of housebound or hospitalised persons

12. Meetings for clearness

- 12.1 Suggested stages leading to a meeting for clearness
 - 12.1.1 How many? Where? How long?
 - 12.1.2 Preparation for everyone
 - 12.1.3 The meeting
 - 12.1.4 Topics to be considered

13. Cases requiring special care

- 13.1 Remarriage of widowed or divorced persons
- 13.2 Applicants with lesser connections to the Society of Friends

- 13.3 Forced or sham marriages, or those where there is concern about mental capacity
- 14. Marriages when one or both of the couple are resident outside Great Britain
- 15. Two religious ceremonies
- 16. Meetings for commitment and other ceremonies
- 17. Responsibilities of the area meeting
 - 17.1 Appointment of the meeting for worship
 - 17.2 Appointing the registering officer and deputy
 - 17.3 Recording the appointment and accomplishment of marriages in the minutes of the meeting
 - 17.4 Reporting the marriage
- 18. Responsibilities of local meetings
- 19. Civil partnerships
 - 19.1 Conversion of civil partnership to marriages
- 20. Checklists
 - 20.1 Checklist 1: Matters to be discussed with the couple
 - 20.2 Checklist 2: Matters to be considered with local Friends concerning the meeting for worship
 - 20.3 Checklist 3: For the couple
 - 20.4 Checklist 4: For the wedding day for registering officers
- 21. Contacts and resources
- 22. Flowchart
- 23. Sample completed forms

Forms for the marriage itself

Quarterly return forms (civil)

Annual returns (Society of Friends)

24. Sample introductions to a wedding

Introduction

"Marriage has a special status in Quaker practice. From the very beginning – for longer even than membership – Friends have regarded marriage as a state so momentous that it requires an explicit, solemn enactment in a meeting for worship. Friends understand marriage to be equally available to same-sex and opposite-sex couples."

Qf&p 16.03 (2015)

This handbook is issued to all Quaker registering officers for marriage in Britain Yearly Meeting of the Religious Society of Friends. This 2018 update to the 2016 edition builds on previous editions and takes account of the legal changes that have been implemented (especially equal marriage) since the last edition of the handbook. This edition is also greatly informed by feedback and soundings taken at the regular registering officer conferences, training given to new registering officers, and correspondence between registering officers and the Recording Clerk's Office over the years. It should be read in conjunction with the current version of Chapter 16 of *Quaker faith & practice*. All registering officers should make certain that they have and are using the up-to-date version of Chapter 16 (see 'Contacts' in section 21).

The quotations in this handbook from Chapter 16 of *Quaker faith & practice* are taken from the version approved by Yearly Meeting 2015.

The handbook covers marriages that take place in England, Wales and Scotland. Marriages in the Isle of Man and the Channel Islands are comparatively rare, so registering officers in these areas should seek advice from the Recording Clerk's Office. Marriages in Northern Ireland are in the care of Ireland Yearly Meeting.

This handbook is issued in loose-leaf form, and periodic updates of sections will be issued as needed by the Recording Clerk's Office.

Where the handbook suggests consulting the Recording Clerk or the Recording Clerk's Office, please contact Michael Booth in the first instance as he is the prime staff member to contact on any marriage matters. Queries on any matters not covered should also be referred to Michael Booth. He will refer to the Recording Clerk where appropriate.

For more information please contact Michael Booth, Recording Clerk's Office, Friends House, 173 Euston Road, London NW1 2BJ; email michaelsb@quaker.org.uk or call 020 7663 1023.

This handbook, and other information for registering officers, can be accessed from the Quakers in Britain/BYM website; go to www.quaker.org.uk/ro.

Glossary of terms

Throughout the handbook there is frequently a distinction made between Quaker processes and civil processes:

Registering officer – the Quaker role appointed by area meeting

Superintendent registrar (England and Wales) or **district registrar** (Scotland) – the civil post appointed by the local authority

Quaker marriage certificate – the large written certificate completed in the meeting for worship for marriage

Civil authorities or 'blues' – the certificate issued by the superintendent registrar(s) where the couple are living, which is issued before the marriage takes place

Civil or legal register – the two legal registers that are completed by the registering officer and the couple and witnesses after the marriage takes place

Civil marriage certificate – the copy of the register entry issued to the couple by the registering officer after the marriage takes place, which is used by the couple as proof of their marriage for banks, pensions, etc.

Marriage Schedule – issued in Scotland by the registrar to the couple getting married. It should be returned to the registrar after the marriage has taken place.

Meeting house – this term is used in some places in this document to indicate the venue of a Quaker wedding, even if it is not actually a Friends meeting house

1. The meaning of Quaker marriage

"For the right joining in marriage is the work of the Lord only, and not the priests' or magistrates'; for it is God's ordinance and not man's; and therefore Friends cannot consent that they should join them together: for we marry none; it is the Lord's work, and we are but witnesses."

George Fox, 1669 Qf&p 16.01

In 1753 Quakers were given the right to conduct marriages in England and Wales. We welcome and cherish this privilege.

This privilege, to conduct marriages according to Quaker usage, was granted because early Friends realised the importance of recording marriages that had taken place in a meeting for worship and also their responsibility for reporting such marriages to the authorities. They instituted three principles that underpin Quaker marriage procedures to this day:

- adequate preliminaries
- an open and public ceremony including declarations and the signing of a certificate
- an efficient method of registration.

It is these three principles that are seen as essential as far as statute law in England and Wales is concerned and they should be kept constantly in mind. They are also the three principles that Friends in Britain are following in relation to the evolving progress towards equal marriage procedures for same-sex and opposite-sex couples, as set out in the 2009 Yearly Meeting Gathering Minute.

A meeting for worship appointed for the solemnisation of a marriage is held in the same form and spirit as a Quaker meeting for worship at any other time. It is an occasion when those being married may gain inspiration and help from the meeting, which may continue to be a source of strength to them and for those attending an opportunity to ask God's blessing on the marriage and to support it with their presence and through their prayers and thoughts (based on *Qf&p* 16.04).

It is an opportunity for outreach as many attending the wedding may be unfamiliar with worship based on silence. Thus it is important that a number of Friends are present who come with heart and mind prepared for the spiritual nature of the occasion.

"Quaker marriage is not an alternative form of marriage available to the general public, but is for members and those who, whilst not being in formal membership, are in unity with its religious nature and witness. The Marriage Acts relating to England and Wales requires this and our criteria apply equally in Scotland."

Qf&p 16.17

2. The application process

See Qf&p 16.25-32

A period of at least ten weeks and preferably three or more months between the first meeting of the registering officer and the couple and the date of the intended marriage is preferred. Applicants should understand that arrangements for Quaker marriages must proceed in good order and cannot be rushed.

The application process is recorded through the completion of the Quaker marriage forms A–H, which are available from the Recording Clerk's Office (see section 21: Contacts) and on the BYM website, and referred to in the sections below.

2.1 The first meeting with the registering officer

Upon receiving notice that a couple wishes to be married in a Quaker wedding, the registering officer arranges to meet with the couple first, to explore the background to the relationship and marriage process with them, and to give them Form A as part of that meeting. This first meeting is especially important and the venue should provide complete privacy and a relaxed atmosphere. Registering officers are frequently helped by the presence of their assistant registering officer, spouse or other Friend.

The following questions are likely to be raised in this first meeting (or some will be more appropriate for a meeting for clearness if that is to take place – see section 12: Meetings for clearness):

- 1. What is each applicant's connection with the Society of Friends?
- 2. How long have the applicants known each other?
- 3. Has either been married before? Has there been a recent bereavement? Are there surviving children of previous relationships? Is each applicant legally and emotionally "clear" of previous relationships, and have such matters been discussed between the applicants? (The registering officer will need at an early stage to see relevant divorce, dissolution or death certificates.)
- 4. Are there supportive family backgrounds or alternatively are there family conditions which the applicants need to share with each other (or with the registering officer) before the wedding?
- 5. Why is a Quaker wedding (as opposed to another form of marriage) being sought?
- 6. What does each applicant feel about Friends' testimonies which relate to marriage? Is each ready to make the declaration in the form required? Do they understand that a marriage is contracted from the point the declarations are made?

It is especially important to ascertain why a 'Quaker' request has been made. Some registering officers suggest the couple read chapter 16 of *Quaker faith & practice* prior to the meeting which ensures a more deep discussion, as the couple will have had the opportunity to give time to and maybe discuss the spiritual dimension to the marriage.

The Quaker testimonies value marriage as a life-long commitment to each other with the promises made in the sight of God: George Fox said that "marriage is the Lord's work: we marry none." These promises are made with divine assistance and each person present becoming a witness. The Quaker meeting also agree to support the marriage in whatever way they are able ensuring the couple become part of that caring community. It is also important to remind the couple of the legal nature of marriage. A Quaker wedding is both a religious and state ceremony, and there is responsibility to ensure understanding of both aspects.

It will be helpful to explain to the couple the form of the meeting for worship arranged for the solemnisation of the marriage so that the couple are aware of their own responsibilities and the decisions they need to make for the procedures to follow smoothly. Most applicants will not have attended a Quaker wedding so the registering officer should spend some time describing this in general terms. The date planned should be noted and, especially if it is to take place at a busy meeting house or other venue, early booking may be necessary.

At this first meeting too, the expectation or possibility of a meeting for clearness should be raised (see Section 12), depending on the practices of the area meeting. Where a meeting for clearness is part of the standard preparation for marriage, some of the questions and topics shown above may be more appropriate for the meeting for clearness.

The registering officer will use the opportunity of the first meeting to judge, first, whether there are likely to be any special points that will need to be brought to the attention of the local meeting or elders/overseers, and second, whether there are matters that will have to be addressed with the couple in the period before the wedding. It is important that in this first meeting the registering officer should listen carefully to the couple, who should describe in their own words what they are planning for the occasion. This will help the registering officer to see where there might be any conflict with Quaker practice or testimonies. Quaker testimonies are significant in making arrangements for the marriage, such as simplicity, which is worthy of discussion for it impacts on the plans for wedding attire, decoration in the meeting house and outward signs of ostentation.

If the couple have not attended a Quaker wedding before, and there is an opportunity for them to do so, either within the area meeting or in a nearby one, then this possibility should be followed up with the registering officer of the area meeting where a wedding is to take place.

Where one of the couple is in membership or is a regular attender in another area meeting, it is good practice and a courtesy for the registering officer of the area meeting where the marriage is to take place to make contact to keep the other meeting informed of the marriage preparations.

Quakers do not charge couples for marriages, which is unusual but something the Society has long held to be important for equality and fairness. However, some couples ask about making a donation, and some registering officers are quite explicit about the financial needs of meetings or meeting houses, and may refer to the list of parochial fees made by the Church of England (see www.churchofengland.org and search for parochial fees). It is up to each registering officer if, how and when s/he wishes to raise this, but it is mentioned here in the context of the first meeting since it

may come up then.

(See also section 13.2 for Applicants with lesser connection to the Society, and section 13.1 for Remarriage of divorced persons.)

(See section 11 for Time and place of meeting for worship.)

2.2 Form A – the initial application

Qf&p 16.26

This is the first document giving the registering officer the information required to initiate the marriage procedures. It will usually be given to the couple at the first meeting with the registering officer, and they will return it, completed, as soon as they can. Names must be completed in full, and the marital condition is one of a number of very specific terms: single/widow/widower/previous marriage dissolved/previous civil partnership dissolved. The terms 'bachelor' and 'spinster' are no longer used.

Some of the information on this form will be used by the registering officer when completing the annual returns, which form part of the Yearly Meeting records. Some of the information will be needed to complete the legal registers in England or Wales later, so the age at the time of the marriage is vital. The occupations of their parents is essential, even if they are retired or deceased. The witnesses on this form do not need to be associated with Quakers; they are solely witnessing the signature.

All information as to names, occupations, etc. should be the same as will be given to the superintendent or district registrar at the time when notice of marriage is given. If any particulars change during the run-up to the wedding, such as occupation, the applicants should inform the registering officer.

Once Form A has been received, it is useful for the registering officer to do a timeline working background from the date of the wedding, and noting, for instance, when area meetings take place – especially important since many area meetings do not meet every month.

There will normally be at least three meetings with the couple, more if a meeting for clearness takes place. The registering officer should also make sure that elders within the meeting where the wedding is to take place are involved from this early stage; if the couple have not already made contact with the elders of the meeting in which (and under whose care) the marriage is to take place, they and the registering officer should do so as soon as Form A has been completed.

2.2.1 Key facts

These four pages are designed to help the registering officer keep track of the whole process. Some of the entries are designed as prompts for conversations with the couple to ensure that nothing is forgotten, others are to check that the Quaker and civil requirements are met. The registering officer does not have to use these pages.

2.3 Form B/C – for applicants not in membership of the Society of Friends

Qf&p 16.27

When one or both of the applicants is not in formal membership of the Society of Friends, they will be required to complete Form B/C, which should be given to the applicant(s) at the same time as Form A (if two non-members are marrying then two Forms B/C will be used, otherwise just one Form B/C). Usually the non-member will be marrying a member of the Society of Friends, or will be in regular attendance at a meeting. (If both applicants are non-members with lesser connections to the Society of Friends, see section 13.2.) Bear in mind that some applicants may believe themselves to be in formal membership when they are not, for example, if they grew up in a Quaker household. If an applicant states that membership of the Society of Friends is held in another area meeting or country, confirmation from that area meeting or yearly meeting must be obtained by the registering officer.

In the case of non-members/attenders, Part I of Form B/C is completed by the non-member and given to the two adult Friends (in membership) who will meet with the applicant and satisfy themselves that the non-member is fully aware of the significance of a marriage according to the manner of Friends, and is in sympathy with Friends' principles concerning marriage. The two Friends then complete part II. This signing can also be part of a meeting for clearness (see section 12).

The registering officer is responsible for granting permission to non-members to marry in a Quaker ceremony, and this will depend on his or her conversation with them, possible previous knowledge, but especially on the signatures of two adult Friends on Form(s) B/C. These should be Friends in good standing and not relatives of either of the couple. Although it is in order for the same Friends to sign both forms (in the case of two non-members marrying) the registering officer may wish to encourage each applicant to have different Friends sign Forms B/C. These signatures confirm that the Friends have discussed the applicants' request with them and are satisfied that the applicants are in unity with the Society's testimony as to the nature of marriage. It is helpful if the Friends signing the forms are known to the registering officer, and it is appropriate for the registering officer to discuss with the couple the names of Friends they might approach. It is preferred that these Friends are from the local meeting which will be upholding the marriage and where the meeting for worship will be appointed. But it has to be recognised that, in the world where people move around with jobs and family commitments, there is a strong possibility that the registering officer will not know the signatory Friends. In this event the registering officer may like to consider making an informal contact with those Friends.

2.4 Form D – granting of permission of non-members (couples in England and Wales only)

Qf&p 16.29 and 16.33

If the marriage is to take place in England or Wales and if either or both of the couple

to be married is not in membership, providing the registering officer agrees to the intended marriage, the registering officer will issue Form D, which is essential to the furtherance of the legal process (see section 2.7). Form D is the registering officer's certificate, as required by the Marriage Act, to be produced by a non-member giving notice of the marriage to the superintendent registrar.

If the couple are going to give notice to the superintendent registrar/district registrar together, one copy for each of the couple not in membership will suffice. If they will be giving notice separately, then they will each need one copy in respect of each of the couple not in membership (i.e. for a couple, neither of whom is in membership, who will be giving notice separately, a total of four Forms D will be needed). The forms must be signed by a registering officer of the Society of Friends (i.e. not an assistant or deputy). To assist the superintendent registrar, we had included at the bottom of form D the following: "A certificate is not required/has also been issued (delete as required) for the person they are planning to marry." Do not forget to delete the inappropriate part of that statement.

It should be said that superintendent registrars vary in their familiarity with Form D, which is only ever used for Quaker marriage, so many will never have come across one before. Some will retain it (which is what they should do), but some may give it back to the couple.

Some superintendent registrars assume that a Form D is needed for **members** of the Society of Friends. It is not. Since Quaker marriages are comparatively rare, such confusion is understandable. It is helpful for the registering officer to make contact with the superintendent registrar(s) where the couple will be giving notice before the appointment, or to be available by phone when the appointment(s) take place.

Alternatively, it may be helpful for members of the Society of Friends to have with them a piece of paper which says simply "I, <name> declare that I am a member of <name of> area/monthly meeting of the Religious Society of Friends (Quakers) and I am applying to marry under the provisions of section 47(2)(a) of the 1949 Marriage Act". This should only be offered to the superintendent registrar if they ask for a Form D and don't accept that one is not necessary for a member. (See also section 10.1.)

2.5 Form E – public notice of intention

Qf&p 16.31

Although due notice of the marriage will be posted for public inspection in the superintendent registrar's office before the issuing of the certificate or certificate and licence, Section 47 of the Marriage Act 1949 stipulates that marriages according to the usage of the Society of Friends are valid only if they are conducted "in pursuance of a general rule of the said Society" and public notice of intention is part of our 'general rule'. Thus the requirement to issue a public notice of intention is essential to the maintenance of right ordering in the conduct of marriages according to Quaker usage. It also means that the meeting under whose care the wedding will take place are aware of the plans.

After Form D (if required) has been issued to the couple, the registering officer will send

a copy of Form E to each of the meetings where the applicants are members or usually worship, or in the case of non-members, to the meeting nearest the applicant's place of residence (even if the individual is not known to the meeting), and also to the meeting where the marriage is to take place (if different). The person who reads this out (usually the clerk) after meeting for worship signs it and returns it to the registering officer. Since marriages are comparatively rare occurrences in the lives of most meetings, it is worth the registering officer phoning the clerk(s) beforehand to let them know to expect this form and what to do with it.

If one or both of the applicants is resident outside Great Britain, time must be allowed for the notice of intention to be read in the country concerned. Discretion is allowed, however. If an applicant is not a member and has not been in contact with Friends in their own country, or where there are only a small or very widespread number of Friends in that country, the registering officer may judge there is little value in sending the notice of intention to that country. Please consult the Recording Clerk if this seems to be the case.

It is provided in *Qf&p* 16.31 that if a registering officer receives any notice of objection to the marriage, the registering officer shall immediately inform the couple. What other action might be required will depend on the nature of the objection. If the objection indicates a possible legal impediment to the marriage (e.g. the couple are not free to marry because of blood relationship, age, or because they are not free of other marriage engagements) then, if the couple have already given notice to the superintendent registrar or district registrar, the registering officer will contact the superintendent registrar or district registrar in Scotland, who will make the decision as to whether the marriage may proceed. If the objection relates to questions of unsuitability or suggests that the couple should not be married according to the usage of our Society, then the registering officer will wish to consult with officers of the area meeting and, perhaps, other Friends in good standing, before deciding whether the marriage should proceed. In all cases the couple will be kept informed and the objector notified of the decision.

Note: An objection to a same-sex marriage on theological grounds will not be a valid objection. Yearly Meeting has agreed to marry couples irrespective of the gender of those wishing to marry provided that they are connected to the Quaker community.

2.6 Form F – Request for appointment of a meeting for worship for marriage

Qf&p 16.41-45

It is normally the area meeting which appoints the meeting for worship for marriage (unless this has been formally delegated to a local meeting (16.43)), and the request for the appointment of the meeting for worship is sent by the registering officer on Form F as soon as possible after Forms A (and B/C if required) have been completed, Form D issued (if required), and Form E completed and returned to the registering officer. Form F can be sent before Form E has been received back by the registering officer.

It is helpful if the couple and/or the registering officer have spoken beforehand with elders of the local meeting where the marriage is to take place, since, although the area meeting appoints the meeting for worship, local elders are responsible for the right holding of meetings for worship within their local meeting and so need to know well in advance that it is taking place. The area meeting will want to be assured that there will be sufficient local Friends attending to ensure that the meeting for worship is properly held.

Once the meeting for worship has been appointed, the clerk will return part II giving confirmation and the registering officer sends Part III to the couple advising them of the decision.

Sample area meeting minute:

We have received a request from our registering officer to appoint a meeting for worship for the solemnisation of the marriage of [name 1], (a member of [name of AM] area meeting/not in membership*) and [name 2], (a member of [name of AM] area meeting/not in membership*) to be held at [place of intended marriage] on [date] at [time]. We agree that this marriage may take place at the time and place requested. We appoint [names of Friends] to attend.

*delete as appropriate

If the between-meetings procedure needs to be used (*Qf&p* 16.44–45) then the clerk of the relevant meeting should give their decision in writing. The registering officer should not rely on verbal agreement.

2.7 Obtaining the legal/civil authority to marry

Qf&p 16.33

Every person marrying in England and Wales and in Scotland must give notice of their intention and obtain the legal authority to do so.

2.7.1 Marriage in England and Wales

If the marriage is to be solemnised in England and Wales, at least one of the couple must be resident in England or Wales for at least seven clear days before giving notice. If both live in England or Wales, each must give notice in person to the superintendent registrar (or deputy) for the district in which they each live. If one lives in Scotland, that person may give notice in Scotland and obtain a certificate of no impediment, which serves the same purpose as the superintendent registrar's certificate. There is no provision for a person living in Northern Ireland or the Irish Republic to give notice there; that person will have to establish seven clear days' residence in England or Wales before giving notice in the district of residence. There is, however, provision for one of the couple living in the Channel Islands, Isle of Man, or other Commonwealth country to give notice there, providing the other person is resident in England or Wales.

For same-sex couples, the superintendent registrar may require proof that a religious

body is willing to for their marriage to take place. We have prepared a simple single sided letter that applies to all couples and that can be downloaded from quaker.org.uk/ro or accessed by the superintendent registrar. The Registrar General has issued guidance to all superintendent registrars advising that Quakers will conduct same-sex marriages, but some couples may need to provide this extra confirmation.

The couple can attend to give notice together (if they live in the same district) or separately. Special arrangements apply – and the couple will have to give notice together – if either of them is subject to immigration control. If the couple live in different local authorities at the time of giving notice, each will need an appointment with the superintendent registrar of the district in which they live. They must take any documentation required by the superintendent registrar (this is listed on the local authority website, or guidance will be given over the phone when the appointment is arranged). Their notices will not be taken without all the documentation required. Some local authorities have waiting lists of up to a month or more for such appointments, so it is important that that the appointment is booked early in the process. There is a fee of £35¹ per person. Where one or both of the couple are not in membership, they will also have to take Form(s) D with them. The couple do not have to have decided at this stage who will witness their marriage.

When giving notice, the superintendent registrar may not be able to find the address of the place where the marriage is to take place in their computer system. It is apparently possible for a place to be entered manually into the system, but telling a superintendent registrar how to override their computer system may take some tact.

According to section 26(1)(c) of the Marriage Act 1949, there is no restriction as to the location of a Quaker marriage. This may not be immediately remembered by the registrar taking notice, as few Quaker marriages take place. Therefore, any such constraints have been placed by the Religious Society of Friends itself, as described in *Qf&p* 16.46.

After 28 clear days' notice, the relevant superintendent registrar, providing they are satisfied that the couple are free to marry, will issue the legal authority for the marriage. This will be two superintendent registrar's certificates (also called 'authorities' or 'blues' because they are usually printed on blue paper). The couple may have to arrange to collect the authorities or to have them posted to them. However, some superintendent registrars post the authorities directly to the registering officer. The couple should therefore make sure that have the registering officer's postal address with them when they give notice.

The authorities/schedule are valid for a year from the date of giving notice.

2.7.2 Marriage in Scotland

Each person intending to marry in Scotland must complete and submit notice forms (which can be done by post) to the registrar for the district in which the marriage or civil partnership is to take place. Legally, the couple do not have to live in Scotland to marry there (although the registering officer should be sure that they are marrying in the care of the meeting). The necessary forms can be downloaded from the internet or obtained from any registrar in Scotland (see section 20: Contacts). The couple will

need to provide their birth certificates and such other documents as may be required by the registrar. If the documents are not available at the time of giving notice and if time is short, notice should be given first and the documents provided at a later date. Notice cannot be given more than three months before the intended date of the marriage. Four weeks (or six weeks if either person has been married or in a civil partnership before) should normally be allowed for the necessary checks to be made, but the absolute minimum period of notice is 29 days. The fee for giving notice is £30² per person. The couple should have decided which two people will witness the marriage and sign the schedule.

The Religious Society of Friends (Quakers) is a prescribed body under the Same Sex Marriage (Prescribed Bodies) (Scotland) Regulations 2014, which means that we can conduct same-sex marriages in Scotland.

After a minimum of 29 clear days the district registrar, providing they are satisfied that the couple are free to marry, will issue the schedule for the marriage. This schedule cannot be issued earlier than seven days before the intended date of the marriage, and is valid for three months from the date of giving notice. One of the couple must collect the schedule in person – it will not be issued to any third party.

- 1 Accurate in August 2018
- 2 Accurate in August 2018

2.7.3 The authorities for marriage

The two superintendent registrar's authorities (England and Wales), schedule (Scotland) should be in the hands of the Quaker registering officer at least one working day before the wedding. Most registering officers prefer to receive these earlier than 24 hours beforehand in case of any problems.

The authorities have printed upon them various rules and regulations about the wording to be used in a marriage ceremony and also about the venue of a marriage. These rules and regulations can safely be ignored as they do not apply to Quaker marriages.

The registering officer should check that they are in date, that they show the correct venue, that the names of the couple are correct, and that the schedule or authorities have been properly issued by the (superintendent) registrar. (Do note that the authorities will not always be physically signed if they are computer generated.) The registering officer must bring the authorities/schedule to the wedding.

Eventually, the authorities (England and Wales only) are sent by the registering officer to the superintendent registrar with the next quarterly return. In Scotland, the schedule must be returned to the registrar within three days of the marriage for the marriage to be registered.

2.8 Form G: Public notice of the meeting for worship for marriage

Qf&p 16.47

The two points of principle behind this section are:

- that the notice shall be as public as possible
- that a reasonable time should elapse between the giving of public notice and the day of solemnisation.

Thus, if a marriage is to take place on a Saturday, public notice should be given on the previous Sunday, and if there is a midweek meeting for worship, after that too. Before posting Form G to the local meeting clerk, the registering officer should be satisfied, by phone, email or otherwise, that the meeting clerk intends to be at meeting for worship on the day(s) in question and that the importance of public notice is appreciated: it may be wise to ask for a confirmatory phone call before the written notice. If by mischance public notice is not given, the registering officer should get in touch immediately with the Recording Clerk, who will advise whether there are ways of overcoming the difficulty.

Where there is any doubt at all about Form G being read at the close of the usual meeting for worship last held before the day of solemnisation, it is a useful precaution to ensure that a notice giving details of the intended meeting for worship for the solemnisation of the marriage is posted on the meeting house noticeboard or door. Particular care should be taken where meetings for worship are held less frequently than weekly. Confirmation of this reading will be returned to the registering officer in time for the wedding.

If the marriage is to take place at a venue where meetings for worship are not normally held, then please contact the Recording Clerk for details of a form that could be displayed at the venue. However, a Form G should also be read at a nearby meeting.

While it is obligatory for registering officers to ensure that public notice is given in this way, it is in the spirit of both points above to ensure that local Friends are as well-informed as possible about a future wedding in their meeting, at least as soon as the meeting for worship is appointed by the area meeting. It is as well to make sure that the couple are involving local meeting elders in the arrangements as soon as possible.

It will be helpful for the registering officer, the couple and the local meeting where the marriage will be celebrated to hold a meeting two to three weeks prior to the marriage at the meeting house to make all the practical arrangements for the occasion and to ensure good communications are in place (see also section 20: Checklists). At this meeting the registering officer should also check the couple have not had a birthday, moved house or changed jobs since the authorities/schedule were issued – these details will go on the legal register and must be accurate at the time of the marriage.

Now go to section 3: The meeting for worship.

3 The meeting for worship

The registering officer should meet with the couple to help them plan the format of the wedding. Every wedding is different, it is a special day and the wishes of the couple should be considered sympathetically. There are checklists in section 20 and the Key facts forms to help registering officers make sure that subjects have been covered.

Local elders will need to be involved in or informed of some of these decisions such as:

- who will be responsible for introducing the meeting for worship this is important as many present will not have been to a Quaker meeting before. The registering officer, a local elder or another Friend may do this.
- the likely duration of the meeting.
- the likely number of guests, bearing in mind the capacity of the meeting house (and its fire certificate limit), and the need to leave space for local and area meeting Friends to attend.
- decoration of the meeting house.
- the point in the meeting when the Quaker certificate of marriage is to be signed and read.
- arrangements for children.
- which Friends will be responsible for indicating the conclusion of the meeting by the shaking of hands.
- refreshments.

There may be some variation in practice from one wedding to another in respect of the entry of the couple, the time of reading of the certificate, etc. This is acceptable provided that the legal requirements are followed rigorously. Local elders should be involved in any discussions about programming of the meeting for worship (for example, planned ministry or the use of music).

Quaker weddings are often attended by relatives and friends who have no previous experience of a meeting for worship, and it is helpful to do as much preparation as possible. The couple may feel it is helpful to send copies of leaflets about meeting for worship and Quaker weddings, available from the BYM website or the Quaker Centre at Friends House, to invited guests. Alternatively they may choose to send a letter in their own words, with the invitation, telling guests of the form of worship, the procedure, and what is expected of them. Some couples set up websites to keep their guests in touch with the preparations and including links to the leaflets or other information on Quaker weddings from the BYM website.

It is important to remember that weddings are family affairs and that if the couple wish, the wider family (especially any children of the couple) may wish to be involved in the planning of the wedding. This is especially the case where one family are Quakers and one is not, to be sure that the non-Quaker family is not excluded from the process.

It is now common practice for elders, in consultation with the couple, to arrange for a Friend (usually the registering officer) to give a short explanation of the proceedings at the outset of the meeting, but if careful preparation is made beforehand this might not

be felt to be necessary. It is however, usually necessary to remind those present to turn off mobile phones, and that filming, photography or using social media is not appropriate during the meeting for worship.

There is also the question of how the couple will come into the meeting and where they will sit. It used to be common practice for the couple to enter when everyone else was gathered and for the assembled company to stand in greeting. Now it is more common for the couple to come into the meeting along with others and without formality. In cases where the couple enter after others have assembled, many now prefer that the meeting does not stand. The registering officer should also discuss whether to enter the meeting with the couple or separately.

The significance of making the declaration to each other is most important as this is the essential element in the meeting for worship, the promise made to each other with the wording as described in *Qf&p* 16.52–54 and following the instruction: "taking each other by the hand". The couple may use a prompt card with their promise written upon it or they may decide to read from the Quaker certificate which will be placed on a table in front of them in the meeting house. They rise to make their promise, at a time that they feel ready and when the meeting is gathered in silence. Frequently this is towards the beginning of the meeting for worship and is usually followed by further ministry after a suitable time for reflection and prayerful contemplative thought for the couple has elapsed. Some couples like to exchange rings or give a ring at this point. There is no provision made for this as part of the declaration but can be a significant and meaningful symbolic act and there is nothing to prevent it taking place.

It is sometimes helpful if the registering officer briefs one of the elders to have some ministry in mind, especially if a Quaker meeting for worship will be a new experience for a significant number of the wedding guests. The couple themselves may also have ideas of readings they would like to be included as part of the ministry, but this should follow, never precede, the declarations. Such ministry could be readings by friends, or personal statements by the couple themselves amplifying their commitment to each other and to their marriage. Ministry by the couple or by others in close relation with them can deepen and confirm the solemn support for the marriage given by all who are present. Tactful guidance may be necessary but remember that "it is the Lord's work" and the couple may be the best judges of what is appropriate for their wedding.

The words of the declaration (see section 4), with the permitted alternatives, have been laid down by Britain Yearly Meeting, and must be adhered to. No other changes to the wording, however slight, may be allowed unless approved by the Recording Clerk.

Although photography is not permitted during a meeting for worship for marriage, being disruptive to the sense of the gathered meeting, there have been cases where Skype or a fixed video or web camera have been used to share the occasion with close relatives unable to attend due to illness or distance. Elders, the registering officer and the couple need to decide on a case by case basis what is appropriate for the circumstances, but as long as any equipment does not make a noise, such a request should be carefully considered.

The registering officer will ensure that there is adequate discussion with the couple, and with the clerk and the elders of the meeting concerned, on practical issues. Some comments on specific points are given in section 21. On the day of the marriage the

registering officer may be helped by having a checklist of things to take and may, on arrival, wish to go through a number of points to make assurance doubly sure (see section 20: Checklists). These should, however, be no more than a final confirmation of points already understood.

The registering officer should not feel pressurised into any arrangements either by the couple or by their families. Support from the local elders and/or the registering officer's support group should be sought if this is the case.

4. The declaration

Qf&p 16.52-54

The public declaration by the couple is the main essential feature of a Quaker marriage. The point at which they have both made their declarations is the point at which they are legally married and at which "the Lord's work" of marrying couples is done.

The registering officer is not empowered to agree any revision of the alternative forms of declaration set out in *Quaker faith & practice* 16.52–53, approved by Britain Yearly Meeting and notified by the Society to the Registrar General. Quaker marriages are valid only if they are conducted in accordance with the general rules of the Society and the public declaration in the form prescribed is clearly part of the general rules.

The declaration must be made in English, except that, in places where the Welsh language is commonly used, a Welsh form of the declaration may be used. This rule is to satisfy the requirement that the public declaration must be heard and understood by witnesses. "If one or other of the couple wishes to make the declaration in any language other than English or Welsh, then that may be done, but the registering officer needs to ensure that an interpreter is present to testify to the words spoken before the certificate is read. In addition, the person concerned should make the declaration to the best of their ability in English or Welsh." (*Qf&p* 16.54) The Registrar General suggests that the interpreter should sign the marriage register as a witness, although this is not a legal requirement.

The declaration on the Quaker marriage certificate **must** be written in either Welsh or English. All languages spoken in the declarations must normally be transcribed in full on the certificate. Many registering officers have found it useful to place, conveniently for the couple, cards with the wording of the declaration to be used – these should be in bold lettering with names inserted. The Quaker certificate should record the declarations in the order in which they are to be made.

The registering officer should ensure that when the couple make their declarations they take each other by the hand. If they forget to do this (the holding of hands is referred to in the wording of the Quaker certificate) they can be gently reminded by the registering officer. If one of the couple makes a serious error, the registering officer should ask that the declaration be repeated (perhaps reading from the card or certificate).

The registering officer should check beforehand that the couple each intend to use the same form of declaration. The words required, including the various options that are permissible, are given on the next page.

The marriage declaration (English version)

Compulsory	Choose either or none	Compulsory	Forename	Choose either	Compulsory	Choose one ^	
	In the presence of God		All forenames	Surnama	to be my	spouse,	
			Commonly used forename	Surname			husband,
Friends,	<black></black>	I take this my friend	Given name (where an abbreviation of a forename)			wife,	
	In the fear of the Lord and in the presence of this assembly		Given name (where it is not included in their formal name)	<blaue></blaue>		partner in marriage,	

Compulsory	Choose either	Compulsory	Choose one	Compulsory	Use the same term as earlier ^	Choose one
	divine		him		spouse,	so long as we both on earth shall live
	assistance				husband,	
promising,	to be	her	a loving	wife,	until it shall please the Lord by death to separate us.	
through	<u> </u>		and faithful			
			commonly used forename or given name			partner in marriage,

[^] Couples can use partner in marriage the first time and then any of the options the second time, otherwise the both parties must choose the same term both times, apart from mixed-gender marriages, where husband and wife can be used as appropriate. The word 'partner' alone may not be used.

5. Recording of the marriage

5.1 The Quaker certificate

Qf&p 16.57-60 - this section contains the correct wording for the Quaker certificate

The Quaker certificate is a record of the proceedings of the marriage, signed by those present when the declarations are made, which passes into the possession of the couple. It does not carry any legal significance and cannot be used as an official certification of a Quaker marriage.

This is an integral part of the meeting for worship and requires considerable thought and preparation beforehand. The pre-printed Quaker certificate in scroll form can be obtained from the bookshop at Friends House. Registering officers may wish to have a small supply of these, or at least one to show the couple. The couple need to arrange for the completion of the Quaker certificate using their full names and either their address or parentage (i.e. son or daughter of...) and include the declaration words the couple have chosen to use and in the order they agree to speak them.

Following the declaration, either straight away or towards the end of the meeting for worship, the registering officer will invite the couple to sign the certificate with their surnames used prior to the marriage, and their two witnesses will also sign. It is wise for the registering officer to have a note of the names of the witnesses in case of illegible signatures as the entire Quaker certificate is then read aloud as a record of the occasion and confirmation that the couple are indeed married.

While the registering officer takes the couple and their witnesses, who may be the same ones who signed the Quaker certificate or different people, to sign the registers and legal marriage certificate elsewhere, those present for the declaration will be invited to sign the large Quaker marriage certificate. It is helpful to have one or two guests appointed to take charge of the signing to ensure everyone has the opportunity of being a witness.

The registering officer should be prepared to advise the couple on filling in the Quaker certificate and will need to check the wording before the day of the marriage. The couple may prefer to have their own Quaker certificate prepared rather than using the pre-printed one, in which case the registering officer should exercise great care that the wording is correct. Some registering officers have felt it helpful to send the couple the exact wording they should use, after finding out from the couple which of the variations within the declaration they may be using, and which of them will make the declaration first. The words required, including the various options that are permissible, are given at the end of this section.

The certificate used to be available as a printed booklet, in addition to the scroll form. If a couple wishes, they could have their certificate prepared as a booklet.

The full names of each of the couple must be given in the opening section of the certificate. Where one or both of a couple use as their commonly used forename an abbreviation, or a completely different name from their official name, then that can be added, perhaps between inverted commas or brackets or in italics, or after the phrase

"known as" or "commonly known as", either after the first name, or after the name it is abbreviating, or after the surname. The known name may be used in the declaration.

At all times it should be borne in mind that it must be clear who is marrying whom. In the declaration there are various options for what form of name should be used, which can be found in section 4.

It is good practice that there should a spoken confirmation by a third party that declarations by the couple have been made: it is for this reason that *Quaker faith* & practice provides that the Quaker certificate be read in the meeting for worship. If the declarations have also been made in a language with which the registering officer is unfamiliar then, if the registering officer so wishes, an interpreter may be asked to read that section of the certificate.

All witnesses signing the Quaker certificate should use pens with permanent black ink. Children may sign or make their mark on the Quaker certificate. Where friends have arrived at the meeting for worship after the couple have made their declarations they should not sign the front of the Quaker certificate. However they could sign the back under such words as "We also having been present at the meeting for worship, although after the declarations were made, have subscribed our names the day and year above written".

Certificate of marriage ^{1 2}
[full name ³ and either address ⁴ or parentage ⁵]* and [full name and either address or parentage]* having made known their intention of taking each other in marriage and public notice of their intention having been given, the proceedings were allowed by the proper officers of Area Meeting of the Religious Society of Friends.
This is to certify that for the solemnisation of their marriage, [name] and [name] were present at a duly appointed public meeting for worship of the Society at †
this day of month of the year ⁶
Taking each other by the hand,
[name]+ declared:
and [name]+ declared:
In confirmation of these declarations they have in this meeting signed this certificate of marriage.
We having been present at the above marriage have also subscribed our names as witnesses the day, month and year above written.
* The couple should each use the same descriptor

* The couple should each use the same descriptor.

† Here should be inserted address of meeting house or other place.

+ Either the full name or the commonly used forename and surname.

¹ The heading "Certificate of marriage" is part of the certificate.

² The printed certificates have the extra phrase "TO BE USED ONLY FOR MARRIAGES CONDUCTED IN ACCORDANCE WITH THE REGULATIONS OF THE CHRISTIAN DISCIPLINE OF THE RELIGIOUS SOCIETY OF FRIENDS (QUAKERS) IN BRITAIN" here. This is not required on especially created certificates.

³ This means all the person's forenames and their surname. If they would generally also use their name in another script (e.g. Arabic, Chinese, Cyrillic, Hebrew) and they wish to also have their name given in that script, then that is acceptable.

⁴ Addresses do not need to include the postcode, so long as the address is easily identifiable. This might mean that a county is needed. Any address does not need to be written as the post office would expect, writing "Ilford in the county of Essex" or "Leeds in the West Riding of Yorkshire" is fine. Poetry is permitted!

⁵ This could be son, daughter, child of.... If a parent has died, it is not necessary to indicate this on the Quaker certificate. (But it can be if the couple wish). Someone can decide if they wish to use the names of their parents as they were when they were born, or as they are now or for how they were known at some suitable point in time. Using the full names of parents or just a forename and surname is fine.

⁶ Dates can be traditional Quaker style, or using the normal names for the month. Numbers can be written using figures or words, according to the wish of the couple.

Qf&p 16.61–62

5.2.1 General guidance (England and Wales)

Section 55 of the Marriage Act 1949 provides that registering officers shall register Quaker marriages "as soon as conveniently may be after the solemnisation of the marriage" in duplicate in two marriage register books and requires the registering officer "whether or not he was present at the marriage [to] satisfy himself that the proceedings in relation to the marriage were conformable to the usage of the said Society".

All registering officers in England and Wales will have in their safekeeping two copies of the registers (the books in which marriages are legally recorded) and a book of blank civil certificates for issuing copies of marriage register entries.

Immediately after the conclusion of the marriage the registering officer will prepare the two official marriage registers and the certified copy of the legal register (civil marriage certificate) (*Qf&p* 16.61 and see section 7). Although registering officers are not technically "authorised persons" they should regard themselves as being governed by similar constraints on completion of the registers. The *Guide for Authorised Persons* contains much useful information about the completion of the registers, including what to do when someone is known by two names.

Because the registers are the legal record that a marriage has taken place, they may not be completed until the marriage has actually taken place, that is, the declarations have been made. Therefore, the two copies of the register need to be completed by hand, by the registering officer, as soon as the meeting for worship is over. There needs to be a quiet room, with a table suitable for writing at, for the registering officer to complete this.

The register must be completed in blue black record ink, which is available from Ecclesiastical Stationery supplies (tel. 01440 703303 or go to www.registrarsink.co.uk) (see also section 21: Contacts). The ink must be used with a fountain pen.

Completion of these registers is one area which is a source of anxiety to registering officers. The certified copy of the register **can** be completed before the marriage has taken place and the registering officer may complete this (without signing it) beforehand and use this as a template for completion of the registers on the day. Any mistakes made before the register is signed can be easily dealt with – the *Guide for Authorised Persons* (www.gov.uk/government/publications/a-guide-for-authorised-persons) and guidance in the register books themselves is helpful (see also section 7: Registers and returns).

Once the registers have been completed, the couple and their two witnesses check and sign the register. The couple should supply the names of the two witnesses in advance, and should be alerted that they and their witnesses will need to sign the legal registers around 10–15 minutes after the meeting for worship has ended.

5.2.2 Completion of the register (England and Wales)

As already stated, an area meeting may cover several registration districts but the registering officer will be assigned to the superintendent registrar within whose registration district the registering officer lives. This registration district will be shown on the title page of the duplicate marriage register books and should be altered if a subsequent registering officer lives in a different registration district.

If the same person is a registering officer for more than one area meeting at the same time, they should have two sets of marriage registers for each area meeting they serve.

The heading in the entry for each marriage should show the registration district and administrative county or metropolitan borough of the meeting place where the marriage was solemnised (e.g. "Marriage solemnised at Friends Meeting House, West Street, Maidenhead in the District of Windsor and Maidenhead in the County of Berkshire"). Registering officers may find it useful to check with their superintendent registrar the names of the registration districts in which meeting houses, or other buildings where marriages are to take place, in their area meeting are situated. The address of the meeting house (or other building where the marriage takes place) should be full enough to describe the building so as to be able to identify it unmistakably.

The ages inserted in the official registers and on the certified copy should be correct on the day of the marriage (this may be different from the age given on the civil authorities (the 'blues') if one or both of the couple has had a recent birthday).

Where a person signs the register by way of a mark or signs in characters of a foreign language, the registering officer should write against the mark or signature the words "The mark (or signature) of ..." and insert the forenames and name of that person.

After completing the register entries, the registering officer should ask the couple to verify the particulars (any errors are to be corrected in accordance with the instructions given in the registers and in the *Guide for Authorised Persons* – see section 21: Contacts and resources) and, if satisfied that they are correctly entered, to sign both the register books, using the surname by which the individual was known immediately prior to the marriage (not the surname they may take after the marriage). The witnesses are then asked to sign. Each of the couple should sign their names in the usual manner, not necessarily in full. The couple, witnesses and registering officer must sign in the presence of one another, the registering officer being excused from this provision only in circumstances provided for in section 6: Appointment and Role of registering officer. It may be a help in years to come if the names of witnesses are lightly pencilled in the unofficial margin to the left of the register entry. A busy registering officer will also find this helpful when completing the quarterly return.

Although, in the absence of the registering officer, someone else may enter the details in the register books and duly signed and witnessed, it should be noted that only the registering officer may sign the registers. There is an accepted time limit of three months for the registering officer to sign the registers which should only be done after being fully satisfied that all was conducted according to Friends' usage. However, as the absence of the registering officer should be an unusual occurrence, please consult the Recording Clerk if an absence is expected.

5.2.3 The certified copy (England and Wales)

The registering officer will also prepare a certified copy of the entry in the marriage register for the couple to take away with them as their legal proof to show to banks, pension companies, etc.

The registration district shown at the top of the certified entry is the one where the registering officer completing the form lives and send his or her returns. The sections of the certificate in the box should be an exact copy of what is in the registers.

The final section should be completed "I [name of Registering Officer completing the form], Registering Officer of the Society of Friends, commonly called Quakers, for the Monthly Area meeting of [name of area meeting] in the [name of Registration district the current registering officer lives in] do hereby certify that this is a true copy of the Entry no [number of entry in Register] in the said Monthly Area meeting, and such register books is now legally in my custody."

The crossing out of "Monthly" and replacing with "Area" does not need to be initialled as this was a change already signalled to the General Register Office when it took place in BYM.

There is generally a charge for certified copies from marriage registers. The current fee may be obtained from the superintendent registrar. It has been a longstanding custom in Britain Yearly Meeting to make no charge for the certified copy issued at the time of marriage.

If you are asked for a copy of a certificate from a marriage which took place some time ago, then there are details in section 7.5 about how to do this. It is also possible for people to approach the GRO for copies, which can be purchased online.

5.2.4 General guidance (Scotland)

A Quaker marriage is conducted in Scotland under the Marriage (Scotland) Act 1977, which permits a religious or belief marriage to take place anywhere and to be solemnised by a person approved to do so under the act. A couple getting married in a Quaker meeting will be issued with a Marriage Schedule. One of the couple will have to collect it in person. The Marriage Schedule cannot be issued more than seven days before the marriage.

The Marriage Schedule must be produced before the marriage ceremony to the person performing the marriage.

Immediately after the ceremony, the Schedule must be signed in black fountain pen by both of the couple, by the person performing the marriage and by the two witnesses. It must be returned to the registrar within three days so that the marriage can be registered.

After the marriage has been registered, copies of the marriage certificate can be obtained from the registrar on payment of the appropriate fee.

The Quaker registering officer has no role in issuing copies of the civil marriage certificates.

5.3 Form H – The certificate of accomplishment

Qf&p 16.63

Form H reports to area meetings both that the marriage has been solemnised and that it has been legally registered. In Scotland, the couple are responsible for returning the signed copy of the marriage schedule to the district registrar who, on entering the details in the register of marriages, provides an extract of the entry (the marriage certificate) as a record for the couple. The couple should arrange for the registering officer to have sight of this as soon as possible after receipt. Only on receiving this, the registering officer is in a position to attest to the area meeting on Form H that legal registration has taken place.

There are two different versions of Form H. One is to be sent to the area meeting that is responsible for the marriage and the other to report to another area meeting that one of their members has had a Quaker marriage.

After every marriage, the first version of Form H will be required, this will be sent by the registering officer to the to the area meeting within which the meeting for worship for marriage took place. Note that even if it is the local meeting that granted authority for the marriage, it is the area meeting that records that it took place.

The area meetings that receive Form H should minute the accomplishment of the marriage in the minutes of the area meeting, giving the names of the couple, their membership status, and the date and place of the marriage. Where a local meeting has appointed the meeting for worship to solemnise the marriage, then Form H will be the first time that the area meeting officially knows of the marriage.

Sample area meeting minute: [Following our agreement in minute {date and number of minute}* we have received from our registering officer a certificate of accomplishment of the marriage between [name 1], (a member of [name of AM] area meeting/not in membership**) and [name 2], (a member of [name of AM] area meeting/not in membership**) which took place at [place] on date of marriage].

* only when the area meeting appointed the meeting for worship.

A copy of this minute should be sent to the registering officer, this will ensure that the marriages reported by the annual return have all been properly recorded by the area meeting.

Where someone getting married is a member of a different area meeting, then the registering officer sends the second version of Form H to the area meeting where membership is held, if that is different from where the marriage took place. It is possible where a couple are each members of a different area meeting and get married in a third place, for a total of three Forms H to be needed.

This will be the first time that the area meeting will officially know of the marriage of one of their members, even though some of that area meeting may have attended the wedding.

^{**} delete as appropriate

Sample area meeting minute: We have received from, [name], the registering officer for [name of AM] a certificate of accomplishment of the marriage between [name 1], (a member of [name of AM] area meeting/not in membership**) and [name 2], (a member of [name of AM] area meeting/not in membership**) which took place at [place] on date of marriage].

** delete as appropriate

See Section 7: Registers and returns for more on what needs to be done in terms of reporting to BYM and the civil authorities.

6. Appointment and role of registering officers

Qf&p 16.22-24

6.1 Appointment of a registering officer

The name of a new registering officer must be notified to the Recording Clerk's Office by the area meeting clerk. For area meetings in Scotland, the Recording Clerk's Office will inform the General Meeting for Scotland who in turn notifies the Scottish authorities. For area meetings in England and Wales, the Recording Clerk's Office notifies the General Register Office, who will send a confirmation to the registering officer. If a registering officer changes their name, address, telephone number or email address, then they should inform the Recording Clerk's Office without delay.

The law governing England and Wales is set out in the Marriage Act 1949. There are numerous references to the Society in the Act, in particular the points where Quaker (as well as Jewish) weddings differ from all others. All marriages other than those according to the usage of the Church of England, the Society of Friends and the Jews require the presence of an "authorised person", certified by a superintendent registrar in relation to a specific "registered building". The Society's registering officers are not "authorised persons" though many of their responsibilities are very similar. Nor do Quaker marriages have to take place in registered buildings, although Friends' meeting houses may be registered buildings for worship with the local authority. It has been customary for marriages to take place in Quaker meeting houses. A marriage does have to take place in a building with a roof and walls in England and Wales; in Scotland, marriages may take place outside a building.

Section 43 of the Marriage Act 1949 deals with the appointment of "authorised persons" for the enabling of marriages to be solemnised in a registered building, being persons certified by the trustees or governing body of a registered building. Section 43 (3) indicates that this does not have any reference to Quaker marriages so it is not surprising that, on occasion, superintendent registrars send forms to registering officers which are intended only for use by authorised persons (see section 8 for legal responsibilities)

A superintendent registrar may not have much experience of Quaker marriages and it is well for the registering officer to establish friendly contact with their own registration officers (that is, the superintendent registrar for the district in which the registering officer lives) and to whom they will send quarterly returns, and whom the registering officer will be able to consult on civil matters. It is usual for an area meeting to cover the districts of several superintendent registrars.

Each area meeting will appoint a registering officer to be responsible for Quaker marriages within their area meeting. If an area meeting wishes to appoint more than one registering officer, then the Recording Clerk should be consulted in advance of any appointment. Area meetings should normally only appoint one registering officer.

The General Register Office, writing in December 2013, advised us that:

- If a second registering officer is appointed they will make the assumption that the
 existing original registering officer will still continue to complete the marriage
 returns. An 'additional' registering officer should not make any returns unless you
 advise us otherwise.
- As the quarterly returns will be completed by the existing, original registering officer, they will continue to be sent to the register office in the district where this officer resides.
- Any completed marriage registers will continue to be deposited at the register office in the district where the existing, original, registering officer is resident.
- Only one set of marriage registers will be supplied for use and the two (or more) registering officers will share them. It will not be possible for each officer to have a set of marriage registration stock.

The new registering officer will receive a copy of this handbook from the Recording Clerk's Office, and their email address will be added to a list to receive updates and further information.

Registering officer appointments tend not to follow same practice on restricting the number of triennia the registering officers may serve as for other Quaker roles, for the reason that weddings do not take place at regular intervals – it is not unknown for an area meeting to have no weddings for years and then two or three in the same year! However, registering officers should themselves be aware that it is good practice for roles to be shared across the Quaker community, and to be ready in good time to train up a future registering officer, before they themselves relinquish the role.

It is possible for two neighbouring area meetings to appoint the same person as registering officer, as long as both area meetings and the registering officer are content that the workload will not too onerous, and that the registering officer will be able to give full support to all couples, taking into account both time and geography – how far will they need to travel to meet with couples or to attend marriages? In these cases, the registering officer will have sets of marriage registers for each area meeting.

6.2 Appointment of assistant or deputy registering officer

Many area meetings also appoint a deputy or assistant registering officer, to aid the registering officer in his or her duties. However, in England and Wales, an assistant or deputy registering officer may not sign the marriage registers; only formally appointed registering officers may do so. In Scotland it is possible for area meetings to appoint deputy registering officers, whose names should be notified to the Registrar General for Scotland, after which they may act as registering officers.

If the registering officer is prevented from being present at a wedding, they or the area meeting clerk may appoint a suitable Friend to act on their behalf at the wedding itself. In England and Wales, care must be taken that the registers are duly completed and signed immediately following the marriage by the wedded couple and their witnesses. No person can sign the register in place of the registering officer. This needs to be done as soon afterwards as possible when the registering officer has been satisfied

that the proper proceedings were followed.

It is essential that the preliminaries are dealt with by the registering officer. If for any personal reason this is not feasible it may be possible to ask a registering officer of a neighbouring area meeting to manage the procedures in consultation with the area meeting clerk.

In the event of the sudden death or incapacity of a registering officer, the Recording Clerk must be consulted immediately. It may be necessary to hold a special area meeting to appoint a new registering officer. A deputy or assistant registering officer, who will have had some training, may be formally appointed in this eventuality, which is another advantage in appointing a deputy or assistant. A temporary appointment of the registering officer from a neighbouring area meeting may be possible.

6.3 Role of the registering officer

The registering officer's primary role is to ensure, on behalf of the Society, that proper procedures are followed. A couple wanting to marry 'in a Quaker meeting house' or 'as part of a Quaker meeting for worship' or for many other reasons depending on their experience of the Society of Friends will eventually be directed to the registering officer for the area in which they live or where their chosen meeting house is located.

The registering officer takes the couple through the whole of the "adequate preliminaries", including the legal requirements, and undertakes all aspects of the legal registration of the marriage. Only the formally appointed registering officer can sign the marriage registers.

The registering officer has an interesting role, as apart from the privilege of coordinating the arrangements for the Quaker wedding and registering the marriage they will also be involved with outreach and pastoral care. This arises from:

- early contact with the couple at a particularly tender stage in their relationship and a key role in their preparation for marriage, including any meeting for clearness
- helping to ensure that the wedding day runs as smoothly as possible (deriving from the registering officer's experience of such occasions)
- a long-lasting interest in the couple married under the care of the meeting.

Registering officers will frequently be consulted by elders or overseers or area meetings on matters to do with relationships and marriage and will themselves be involved with sensitive matters such as meetings for clearness when these are held (see section 12: meetings for clearness).

Reference to some of these matters is made in other sections. Most registering officers are not in a position to involve themselves with all of them, for all couples; rather, the registering officer may be the member of the meeting best placed to check that matters are brought before local elders or overseers at appropriate times.

6.3.1 Other tasks that may be required of the registering officer

Passports: If one of a couple is intending to change their name on marriage, they can apply for a passport in the new name before the marriage has taken place. In this

case, they are required (by the Passport Office) to provide the name of a Minister of Religion or superintendent registrar who will be conducting the marriage. For this purpose, the Quaker Registering Officer is a minister of religion, and can sign the relevant form, putting the words "Registering Officer for the Society of Friends (Quakers)" beneath their signature.

6.4 Civil responsibilities

This section summarises the civil responsibilities that Quakers have for marriages.

Scotland

General Meeting for Scotland (on behalf of the YM) advises the Registrar General (for Scotland) of the appointment or change of a registering officer or deputy/assistant.

The registering officer (or deputy/assistant) receives the civil Marriage Schedule from the couple, which authorises the marriage to take place.

The registering officer (or deputy/assistant) signs the civil Marriage Schedule once the wedding has taken place.

The Marriage Schedule is returned to the civil authorities, who issue a marriage certificate.

England and Wales

The Recording Clerk (on behalf of the YM) advises the Registrar General (for England and Wales) of the appointment or change of a registering officer. (Note that any deputy or assistant has no status in the eyes of the civil authorities.)

The registering officer is issued with duplicate civil registers of marriage in which to record marriages allowed by the area meeting. Blank civil marriage certificates are issued to the registering officer.

The registers of marriage have to be kept in a fire-resistant safe. The blank marriage certificates must also be kept secure. These official documents have a value on the black market.

The registering officer issues a form to non-members for them to give to the superintendent registrar authorising them to have a Quaker marriage.

The registering officer receives two civil certificates that allow a marriage to take place (the 'authorities' or the 'blues').

Once the marriage has taken place, the registering officer completes and signs both registers of marriages with the details of the marriage, and then completes and signs a green marriage certificate (a certified copy of the information in the register of marriage) for the couple. These are all handwritten.

If mistakes are made in the register of marriages, there are detailed regulations on how to

rectify the error that have to be followed.

Each quarter, the registering officer completes a handwritten form for the local superintendent registrar to inform them of all marriages that have been recorded by the registering officer. This contains all the information written in the registers of marriage.

Upon application, the registering officer can write out, by hand, a certified copy (marriage certificate) of any marriage entry in their registers.

The area meeting has to keep one each of all completed registers of marriages (with the other duplicate returned to the local superintendent registrar).

7. Returns and registers

7.1 Marriage extracts

These are the annual returns to Britain Yearly Meeting that give the details of marriages conducted according to the usage of the Society of Friends and which will form the statistics on marriages in the tabular statement. A form is sent to all registering officers in October, to be completed by the end of January of the following year, so that the information is available for Yearly Meeting. There is information on how to complete the forms sent out with the form each year.

In general, the annual return will include every marriage that has taken place during the calendar year using the information provided by the couple on Form A, or, in England and Wales, the information that you wrote in the register of marriages.

For England and Wales, all marriages registered in the legal register should be included.

Civil partnership conversions should be included where the conversion happened under Quaker auspices:

- The civil authorities in Scotland issued a marriage schedule and the conversion happened in an appointed Quaker meeting for worship.
- A Civil Registrar in England or Wales came to the meeting house and undertook the administrative task before an appointed Quaker meeting for worship.
- A couple had their civil partnership converted into a marriage by the civil authorities in a registry office and then held an appointed meeting for worship.

Each of these options would have required a set of Quaker marriage forms to be completed and for the area meeting to have authorised the wedding to take place.

The form should be checked and signed by the area meeting clerk or someone else appointed, and the registering officer should check that the information agrees with the information contained in the tabular statement return for the area meeting.

7.2 Retention of Quaker paperwork

The associated paperwork for the marriages (such as the completed forms) should be kept for five full years. Registering officers will save themselves and their successors a great deal of time by putting all the paperwork in an envelope, sealing it, and labelling with the names of the couple, the date of marriage and the words "Destroy in 20XX". The following schedule may be of help:

- Marriages in 2012, destroy the paperwork in January 2018
- Marriages in 2013, destroy the paperwork in January 2019
- Marriages in 2014, destroy the paperwork in January 2020
- Marriages in 2015, destroy the paperwork in January 2021
- Marriages in 2016, destroy the paperwork in January 2022
- Marriages in 2017, destroy the paperwork in January 2023

Registering officers may wish to make sure they keep all notes of their meetings with a couple with this paperwork, if there is any possibility of there being complications in relation to immigration. It has been known for an immigration agency to query the validity of a marriage after is has taken place, and any documents that a registering officer can give might be helpful to the couple.

The rest of this chapter only refers to England and Wales.

7.3 Correction of a mistake in an entry in the marriage register

Ideally, a registering officer would never make a mistake in the marriage registers. However, it does happen.

Details of how to make corrections are given in the *Guide for Authorised Persons* (see section: 21 Contacts).

Before an entry is completed, if a correction needs to be made, the correction should be clearly made and numbered (all corrections in the marriage register books should have a unique number – the first one being 1, the second 2, etc.). And in the right hand margin, the number of the correction should be entered with the initials of the registering officer.

If an error is discovered after the entry is complete, and the register has been signed, the registering officer should contact their superintendent registrar for the procedure on making the correction.

7.4 Care of marriage registers

The legal marriage registers and blank marriage certificate books are the responsibility of the registering officer, who must ensure that they are kept safely. This should be in a fireproof safe. After the register books are full, one copy should be archived in the same place as the rest of the area meeting archives. This varies across the country and may be a local library or archive, or Friends House library. Registering officers should acquaint themselves with the Friend appointed by their area meeting to be the custodian of records, and find out from them where archived registers are kept, and what the arrangements are for access.

Any copies of the Quaker register entries made for same-sex marriages (issued by the Recording Clerk's Office), for same-sex marriages held between July 2009 and 28 March 2014 should be kept with this register book which will eventually be added to the Quaker archives.

The other register book is sent to the superintendent registrar when it is full.

The book of marriage certificate forms should also be kept safely alongside the marriage registers or in another secure place. It is very important that these are kept securely.

7.5 Certified copies of an entry in the register

Occasionally, those who have been married in the area meeting may require a certified copy of an entry in the legal marriage register. In England and Wales, the registering officer currently appointed (at the time of the requested copy, not when the marriage took place) is empowered to make a copy of any entry in any register still in the custody of the area meeting, using the marriage certificate form.

The superintendent registrar may also issue certificates from completed registers deposited with them, and copies of any register entry that has been notified via the quarterly returns can also be requested online.

The certified copy should include the name of the registering officer who signed the original register, and the signature of the current registering officer if different.

If you are asked to complete a certified copy of a marriage certificate some months or years after the wedding took place, then you should follow the same procedure as for a certificate written at the time of the marriage. The following may assist you:

The registration district is the one which applied at the time of the wedding (it may be different now).

Copy out precisely what you, or your predecessor, wrote, with all the details of the couple and where they were married.

At the bottom right hand corner of the certificate, you should write the signature of the registering officer who signed the original certificate (see section 23 I and J for examples).

Outside the box, where the statement starts "I, Registering Officer of the Society of Friends", you should insert your details, so that is your name, the Area (not Monthly) Meeting name, which may be different from the name on the date of the marriage, and then give the name of the registration district to which you make your returns (which may not be the same as the one at the top of the copy).

Finally, put your signature in the appropriate place.

If an error is made when issuing a certificate, the certificate must be spoilt and a fresh one written. This is done by annotating the counterfoil and disposing of the certificate in a secure manner. See the GRO document "A Guide for Authorised Persons" for more details.

It is therefore important that all registering officers know where their area meeting deposits its completed registers – it may be the local council archives or library, or for meetings in the Greater London area, registers are deposited in the library at Friends House.

The stub of the certificate will have a note of the place and date of the marriage, the names of the couple, the register and entry number, so that an audit trail can match the certificate to the entry, and the date the certificate was issued, but there is no relationship between the numbering of the entry and the numbering of the certificate(s) issued from it.

The statutory fee is currently £43 for a certificate issued at the time of the marriage –

traditionally the Society of Friends in Britain has always waived this fee.

The statutory fee for a certificate issued from an entry in a current register **after** the time of the marriage is £10.⁴ It is up to the area meeting if it wishes to apply fees or waive them but registering officers should not charge more than these fees, unless charging for an extra service (e.g. postage or an 'express' service such as issuing a certificate on demand).

New certificate forms can be ordered using the slip towards the end of the book or direct from the General Register Office (see section 21 Contacts). Each registering officer can have several books in their custody, so long as they are kept secure and can be accounted for. Stubs should be kept for two years following the date of the last certificate used in a book, then destroyed as confidential waste.

Please note that books of certificate forms should be kept securely, also ideally in a fireproof safe.

In Scotland, application for additional certificates must be made by the couple or individual concerned to the district registrar where the marriage took place.

7.6 Quarterly returns: England and Wales

At the end of each quarter (March, June, September, December), the registering officer should make a return to their local superintendent registrar. If there have been no marriages in that quarter, a "nil return" should be completed and sent.

If there have been one or more marriages in that quarter, then a return must be made using the "Forms to be used by authorised persons for making returns to the Registrar General" (Form 183). These forms are available from the local superintendent registrar, and should be completed in register ink, copying the entry exactly – any errors and corrections should be copied exactly as they appear. The registering officer should sign the completed form before sending it to their local superintendent registrar. The blue authority certificates issued to the couple before the marriage (and kept by the registering officer to this point) should be submitted with the completed return. The entry number of the entry in the register should be entered in the relevant box on the blue authority certificates.

Only enter marriages from the same quarter onto one quarterly copy form. If an entry from a previous quarter has been missed in the last return, please use a separate quarterly return sheet.

When all entries for that quarter are entered on the quarterly return form, the registering officer should complete the declaration at the bottom and sign it. The form of works for the declaration should be:

"I [name], registering officer of the Society of Friends, commonly called Quakers, for the Monthly Area meeting of [name of AM], in the [district the Registering officer lives and therefore sends these returns], do hereby certify that the foregoing comprising [number of entries shown on the form] entry/entries numbered [the numbers of the entries in the register] is a true copy of the entry/entries so numbered, made in the Marriage Register Books of the said Monthly Area meeting. Witness my hand this [day of

month] of the month commonly called [name of month], [year].

Some registration districts prompt the registering officers for their forms each quarter, but others do not, so the registering officers must remember to send their returns or nil return in themselves.

- 3 Accurate in August 2018
- 4 Accurate in August 2018

8. Legal framework

8.1 Summary of procedure: England and Wales

The law governing marriage in England and Wales has been laid down by a series of statutes. The first Marriage Act of 1753, which regulated the legal and civic recognition of marriage, stipulated that the one single way to be married was before a minister of the Church of England but exceptionally just Jews and Quakers, who had well developed codes of good practice already in place, were allowed to 'do their own thing'. Thus, Quakers' marriages were legally recognised at a time when marriages within other nonconformist traditions were not legally recognised.

This special exemption for Quakers has continued in subsequent Marriage Acts in England and Wales up to and including the Marriage Act 1949, section 47, which allows "marriage according to the usages of the Society of Friends, commonly called Quakers". However, in the meantime there has been dialogue between Friends and the wider society around us, resulting in changes in the law and in the practices of our Society. In regards to the latter, one of which is that Britain Yearly Meeting has established procedures which must be followed exactly in a Quaker setting if the outcome is to be regarded as a full marriage: some procedures similar to those current in the wider society; other procedures which are to be regarded as essential as standard usages in our own Society. The role of a registering officer is to ensure that both procedures are actually followed in every detail.

The law governing marriage in England and Wales is set out in the Marriage Act 1949. There are numerous references to the Society in the Act setting out, in particular, the points where Quaker (as well as Jewish) weddings differ from all others. All marriages other than those according to the usage of the Church of England, the Society of Friends and the Jews, require the presence of a registrar or of an "authorised person" certified by a superintendent registrar in relation to a specified "registered building". The Society's registering officers are not "authorised persons", though very many of their responsibilities are similar. Nor do Quaker marriages have to take place in registered buildings.

In England and Wales, same-sex marriages have taken place since 29 March 2014. For those marriages, the procedures used are the same as those used for opposite-sex couples in England and Wales.

In England and Wales, the marriage will normally take place in a meeting house of the Society or other place at which public meetings for worship are regularly held, whether within or outside the district(s) of residence of the one or both of the couple. However, marriages can take place in any building (in England and Wales, it has to be in a building) agreed by the area meeting which appoints the meeting for worship (see section 11: Time and place). When a venue other than a Quaker meeting house is proposed, the registering officer should be able to assure Friends that a suggested location is appropriate for the right holding of a Quaker wedding.

Quaker marriages in England and Wales have *two* marriage certificates: the first to align Quaker practice with standard practice in the wider society, to meet the

expectations of the law, the second to maintain a unique, distinctive and solely Quaker tradition:

- Civil marriage certificate this is the certificate recognised by the government, and
 also recognised by other institutions such as banks, etc. It is completed by the
 registering officer of the area meeting in which the marriage is taking place, and
 signed by the couple and two witnesses. It is similar in format to the marriage
 certificate of the Church of England or a civil wedding although of a specific design
 stating that the marriage took place "according to the usages of the Society of
 Friends".
- Quaker marriage certificate this is a large document which sets out the couple's names, the procedure they have followed and the declarations made. It is signed by the couple themselves, and by all who were present for the declarations at the meeting for worship for solemnisation of their marriage. This is a requirement of Britain Yearly Meeting (and indeed of many yearly meetings) and is kept by the couple themselves; however, in the UK, it is not normally recognised as a valid proof of the marriage by any organisation outside of the Religious Society of Friends.

A superintendent registrar can support and advise to ensure that the former certificate is properly accomplished, but has no part to play in accomplishing the latter.

The position of Quaker registering officer is rare, so a superintendent registrar might not be familiar with it. It approximates to the much more common 'Authorised Person' and superintendent registrars quite often confuse the two and communicate with them as one. If this happens, a registering officer needing advice on how to proceed can consult the Recording Clerk's Office (see section 21 Contacts)

It is well for registering officers to establish friendly contact with their own superintendent registrar, i.e. the superintendent registrar for the district in which the registering officer lives, from whom the registering officer will receive and return quarterly return forms, and who they will wish to consult on civil matters.

Marriage registers and blank certified copy forms are obtained from the General Register Office (address in section 21: Contacts and resources). There is a card in the marriage register and in the blank certified copy forms for use when ordering replacements.

The registering officer acts on behalf of the civil authorities in some of the particulars concerning Quaker marriages but on behalf of the Religious Society of Friends in all of the particulars. The requirements of both must be satisfied. The registering officer is responsible to the area meeting as a whole (not solely the trustees), which appointed them, but the support of the area meeting should be expressed through contact with local elders and overseers, or through consultation with an *ad hoc* group of Friends specially appointed by the area meeting. A registering officer may find it helpful at times to consult with another registering officer or former registering officer, perhaps one who has had long experience. Registering officers can also access the experience of other registering officers through the email list set up by the Recording Clerk's office. On matters of interpretation a registering officer should consult the Recording Clerk (see section 21: Contacts and resources).

Section 47 of the Marriage Act 1949 stipulates *inter alia* that marriages according to the usage of the Society of Friends are valid only if they are conducted "in pursuance of a general rule of the said Society in England", and in the event of any question as to the validity of a Quaker marriage it is for the Society's Recording Clerk to indicate what is the "general rule" of the Society.

8.1.1 Civil partnership conversions

Qf&p 6.16

Same-sex couples who are civil partners and wish to convert this to a marriage in a Quaker meeting for worship may do so, where this is permitted by law. The Recording Clerk's Office must be consulted at the earliest point where this is requested. Processes have been developed for the conversion of a civil partnership into a marriage under the auspices of a Quaker meeting, which permit some leeway. These can be obtained from the Recording Clerk's Office on request.

A conversion of a civil partnership into a marriage under Quaker auspices in England and Wales has been allowed for under section 12(1)(c) of the Marriage of Same Sex Couples (Conversion of Civil Partnership) Regulations 2014, provided that a Quaker marriage ceremony is held immediately following the conversion. This does not require a meeting house to be registered for marriages.

Such a conversion would need to be followed by a Quaker marriage using Section 46 of the Marriage Act 1949. We have hitherto not used this section, but this is the way that has been found to enable a conversion to take place on religious premises. Section 46 permits a religious ceremony to take place immediately after a civil marriage service (including the issuing of a marriage certificate), thus the Quaker-held Register of Marriages must not be used for these marriages.

One reason for needing to use a different part of the 1949 Act is that Marriage Registers have to be kept chronologically. A civil partnership will be converted into a marriage from the date of the civil partnership. We cannot just add those conversions into the Marriage Registers held by the Quaker registering officer as they may be out of order when the dates of marriages are looked at.

Such a conversion will be open to any couple in a civil partnership, where one or both of them are associated with or a member of the Society. It is not necessary for either to have been associated with Friends at the time of their civil partnership. This means that we cannot compile a list of couples who might wish to convert a civil partnership into a marriage at a Quaker meeting place.

Civil partnerships can only be converted into a marriage in England and Wales, if the original civil partnership was registered in England and Wales.

Finance. Traditionally, Friends have not charged couples fees for getting married. A fee will be payable for a civil registrar to attend a meeting house. It may be appropriate for the meeting to pay (or offer to reimburse the couple) the fee they are charged.

8.2 Summary of procedure: Scotland

In Scotland the basis of registration is different, being defined by the Marriage (Scotland) Act 1977. The district registrar enters all details in the register of marriages, transcribing them from the marriage schedule which has been signed by the couple, two witnesses and the "approved celebrant" immediately after the solemnisation of the marriage. The district registrar in this case is the registrar within whose district the marriage has been solemnised. The Society of Friends is not specifically named in the Act. Instead, its right to solemnise marriages comes under section 9 of the Act, which states that a religious body may nominate to the Registrar General any of its members who it desires should be registered to solemnise marriages, as long as they are over 21 years of age. Furthermore, the marriage ceremony used by the religious body must be of an appropriate form, containing declarations by the couple with approved wording and before witnesses, and a declaration by the celebrant that the couple are now married. The Registrar General for Scotland is notified by the Clerk of General Meeting for Scotland of the names and addresses of those appointed as registering officers in Scotland. Such appointments may not be for more than three years at a time. Reappointments are possible; the Registrar General for Scotland must be notified of such re-appointments.

In Scotland the district registrar issues a marriage schedule which specifies the date and place at which the marriage is to be solemnised; if for any reason these have to be changed, the district registrar must be contacted in order to issue a new marriage schedule or to authorise a substitution. While the wedding must be held within the district registrar's district, it is up to the appointing meeting (generally the area meeting) to specify the place. It is desirable to hold weddings in meeting houses or other places where meetings for worship are held regularly; however, such places are frequently too small or too distant from couples' homes. Registering officers should be able to assure Friends that a suggested location is appropriate for the right holding of a Quaker wedding.

In Scotland same-sex marriages have been possible since 31 December 2014, the Society of Friends is listed as able to hold same-sex marriages in the Same Sex Marriage (Prescribed Bodies) (Scotland) Regulations 2014. For those marriages, the procedures to be used are the same as those used for opposite-sex couples in Scotland.

8.2.1 Civil partnership conversions

Qf&p 6.16

Same-sex couples who are civil partners and wish to convert this to a marriage in a Quaker meeting for worship may do so, where this is permitted by law. The Recording Clerk's Office must be consulted at the earliest point where this is requested. Processes have been developed for the conversion of a civil partnership into a marriage under the auspices of a Quaker meeting, which permit some leeway. These can be obtained from the Recording Clerk's Office on request.

A conversion of a civil partnership into a marriage is possible in Scotland within a Quaker marriage ceremony.

Such a conversion will be open to any couple in a civil partnership, where one or both of them are associated with or a member of the Society. It is not necessary for either to have been associated with Friends at the time of their civil partnership. This means that we cannot compile a list of couples who might wish to convert a civil partnership in a marriage in a Quaker meeting.

Civil partnerships can be converted into a marriage in Scotland, regardless of where the civil partnership took place, however, it the civil partnership took place outwith Scotland, then there may be legal questions around its status in other jurisdictions.

Finance. Traditionally, Friends have not charged couples fees for getting married. It may be appropriate for the meeting to pay (or offer to reimburse the couple) the fees they are charged.

8.3 Isle of Man

There is marriage equality on the Isle of Man.

The Recording Clerk and Isle of Man General Registry should be consulted in all cases.

Under Isle of Man law the requirements are as follows:

- 1. A meeting house may be registered for marriages.
- 2. The proprietor or trustees of a building which has been used for meeting for worship for twelve months previously may register that building for Quaker marriages. A fee may be payable.
- 3. The Registrar, Isle of Man, thought that the authority of the registering officer of the area meeting (as to whether the individuals concerned may appropriately be married according to Friends' usage) could be accepted, even though the registering officer is unlikely to be a citizen of the Isle of Man. Should a marriage be requested, then this will need to be checked.
- 4. The usual regulations apply about informing the registrar well in advance of the proposed wedding.

8.4 Channel Islands

For any intended marriage in the Channel Islands, the Recording Clerk's Office must be consulted at the earliest point in the process.

For a meeting for worship for the solemnisation of a marriage in Jersey meeting house, an application for a certificate for marriage may be made in writing to the superintendent registrar but the certificate must be collected in person.

Although there is a meeting house on Guernsey, there are no provisions for meetings for worship for the solemnisation of a marriage to be held there. A civil ceremony is required.

Marriage laws are evolving on each of the Channel Islands. Where same-sex marriages cannot take place, but a civil partnership is possible, then a Quaker marriage could be held in conjunction with a civil marriage, just as they could in

England, Scotland and Wales between 2009 and 2014. (See section 9.)

8.5 Northern Ireland

Quaker meetings in Northern Ireland are part of Ireland Yearly Meeting and so marriages that take place in Northern Ireland will follow that yearly meeting's processes.

9 Quaker same-sex marriages 2009–2014

This section is included to provide some history.

Civil partnerships became possible in 2005 throughout the United Kingdom for samesex couples. Ceremonies held to create a civil partnership, as the name suggests, were similar in format to civil marriages and could have no religious character.

When civil partnerships were introduced, places that were registered for civil marriages were not automatically registered for civil partnerships, and so a separate registration process was required. A religious venue could not be registered as a place where a civil partnership could take place.

Many Quaker couples had civil partnerships and some may also have had a Quaker ceremony of commitment, equivalent to a Quaker marriage, but not recorded as such in any way. Registering officers at that time were advised to be very careful in their involvement in any such meetings for worship so that it was clear that we did not officially regard such a meeting for worship as a marriage.

Yearly Meeting 2009 agreed to treat same-sex committed relationships in the same way as opposite-sex couples (16.08 part). This resulted in some complex Quaker regulations which had the effect of allowing a same-sex couple to have a Quaker marriage provided that was associated with a civil partnership. This gave various possibilities. A couple already in a civil partnership could go through the normal Quaker marriage process, completing the Quaker forms and having a Quaker meeting for worship and a Quaker marriage certificate, but the registering officer did not report the marriage to the civil authorities. The civil partnership could happen on the same day as the Quaker marriage. All of these should have been recorded as marriages by the area meeting and included in the annual returns to Yearly Meeting.

In December 2011, prompted by the Equality Act 2010, a statutory instrument known as the Marriages and Civil Partnerships (Approved Premises) (Amendment) Regulations 2011 came into effect in England and Wales. This enabled religious buildings to register as places where civil partnerships could take place. Some Quaker meetings registered their meeting houses under these regulations. This gave an additional option in England and Wales where a same-sex couple could have a Quaker wedding in a Quaker meeting house and it could be followed immediately by a civil partnership ceremony in the same building.

However, such registration incurred a fee, which differed wildly from local authority to local authority; many meetings felt that the cost was too much.

In 2013 and 2014, laws were passed that enabled same-sex marriages to take place. Same-sex marriages were possible in England and Wales from 29 March 2014 and in Scotland from 31 December 2014. Conversions from civil partnerships were possible in England and Wales from 10 December 2014 and in Scotland from 16 December 2014. When the ability to convert was introduced, only civil partnerships registered in Scotland could be converted into a marriage in Scotland and equally a civil partnership in England or Wales can only be converted into a marriage in England or Wales. This had the effect of making it impossible to convert a civil partnership

contracted in Northern Ireland into a marriage. Quaker same-sex marriages take place under the same regulations as Quaker opposite-sex marriages, so we can hold a marriage where we wish.

The original conversion proposals in England and Wales would have resulted in a purely administrative process. As a result of pressure from us and other interested groups, this was changed so that a civil partnership conversion could be undertaken wherever a religious same-sex marriage can take place, including in a Quaker meeting house, with a local authority registrar coming and recording the change. (See section 8.1.1 for more details).

In Scotland it is now possible to convert a civil partnership into a marriage regardless of the place or the original civil partnership (or equivalent in other jurisdictions). (See section 8.2.1 for more details). It is not yet known how a conversion in Scotland of a civil partnership contracted in England or Wales will be regarded by the civil authorities in England and Wales.

10. The role of the superintendent registrar (England and Wales) and district registrar (Scotland)

10.1 England and Wales

Qf&p 16.33

Section 26 (1)(c) of the Marriage Act 1949 provides that "a marriage according to the usages of the Society of Friends (commonly called Quakers) may be solemnised on the authority of two certificates of a superintendent registrar". Each such certificate is issued by the superintendent registrar of the district or districts in which the couple are living.

The superintendent registrar of the area(s) where the couple live may have had no previous experience of Quaker marriages at all, though they will have readily available a handbook to consult. They may raise questions when they find that the place where the marriage is to be held is not in the list of registered buildings, and it is as well for the applicants to know that places where Quaker marriages can be held do not have to be registered for this purpose.⁷

Each person wishing to be married must give 28 clear days' notice in person to the superintendent registrar of the district in which they live. Each notice of the marriage is displayed for 28 clear days, after which a certificate (also called the authorities and usually printed on blue paper and therefore referred to as the 'blues') will be issued by the superintendent registrar, which states that the law has been duly complied with. These certificates are valid for 12 months from the date of giving notice. It is essential that the registering officer has two certificates in their possession in order for the meeting for worship for the marriage to take place. It is advisable to hold a meeting with the couple a short time before that date and for the registering officer ensure they have possession of the 'blues' and to examine the Quaker marriage certificate to ensure the wording inscribed there is correct. See also section 20: Checklist of procedures for registering officers.

Section: M4.2

There is no restriction as to place of marriage when it is solemnised according to the usages of the Jews or the Society of Friends. A marriage according to the usages of the Society of Friends will normally take place in a meeting house or other place at which their meetings for worship are regularly held.

and M4.40

Quakers' meeting houses (Society of Friends)

Where a marriage is to be solemnised according to the usages of the Society of Friends the marriage will normally take place in a meeting house of the Society in England or Wales, or other place at which their meetings for worship are regularly held, whether within or outside the district(s) of residence of the parties.

⁷ The GRO Handbook for Registration Officers says:

Couples should be reassured that the prescriptive wording on the back of some copies of the 'blues', which dictate how a marriage should be carried out, do not apply to Quaker marriages.

The registering officer should advise the applicants to confirm the information they are required to give to the superintendent registrar (this will be on the local authority's website). The couple will need to make an appointment and confirmation of the required documentation will also be given then. They should take their passports (if they have one) or birth certificates (if born before 1983; if either person was born in or after 1983, they will need both their own full birth certificate and their mother's birth certificate) and if previously married, either the death certificate of a deceased spouse or evidence of divorce. They will also need to produce proof of address. Original documents are required. Where either of the couple comes from abroad they must take their passport or other official travel or identity document. A fee is payable for each notice given (currently £35.00). If the couple reside in different districts, separate notice must be given to the superintendent registrar of each district. If one of the couple lives in Scotland, there is provision for that person to give notice in Scotland while the other one gives notice in the district of England or Wales in which they live. Non-members must each take Form D (see section 2.4 for more on the use of Form D).

The superintendent registrar will interview each member separately and ask personal questions about the other to ascertain their familiarity with each and so remove the possibility of a sham or forced marriage.

In view of the small number of marriages taking place under Quaker auspices each year, it is likely that many superintendent registrars may not understand the special status of Quaker marriages in relation to the law and especially that a Form D is not needed for members of the Society of Friends. It is advisable therefore, for registering officers to send a letter to the superintendent registrar(s) in advance of the couple's meetings with them, or to have a phone conversation with them, to outline Quaker procedure. A template letter is given in Appendix A of this section.

We have made it clear to the General Register Office that we are pleased to marry same-sex couples. Just in case a superintendent registrar needs reassurance of this, we have a letter on our website confirming this decision. It is one page long and can be printed out and taken when notice of a marriage is given. The text of the letter is included in Appendix B of this section.

The superintendent registrar's certificates/authorities are the authority for the marriage to take place. They may be sent directly to the registering officer or the couple may be asked to collect them.

If more than twelve calendar months have elapsed between the day of giving notice and the date of the marriage, the marriage cannot take place. In such circumstances, any authority which may have been issued is void.

It is essential that the registering officer has in their possession both superintendent registrar's authorities in order for the meeting for worship for the marriage to take place. The registering officer will need the authorities when completing the legal registers after the wedding and for the annual returns (see section 7: Registers and returns).

10.2 Scotland

Qf&p 16.33

Registering officers should ensure that couples are clear about the procedures that they must follow with regard to the preliminaries to the registration of their marriage. They must make applications to the district registrar within whose district the wedding will be held, using marriage notices obtained from the registrar's office. The notices are accompanied by the fee, birth certificates and any evidence relating to a previous marriage, and these should be submitted more than three weeks, but not more than three months, before the intended wedding date. If there are any unusual circumstances, such as one of the couple being a citizen of a country other than the United Kingdom, the district registrar should be consulted well in advance of the submission of the marriage notices.

The district registrar will generally want to know the names and addresses of the two witnesses who are to sign the marriage schedule. If asked who the "approved celebrant" is to be, the answer is that the "registering officer of the Religious Society of Friends" will be present (this phrase is used both on the marriage schedule and in the entry in the register of marriages).

10.3 Wording on forms and civil certificates

The superintendent registrar's authority (in England and Wales), or schedule (in Scotland) will record the given names and surname of each of the couple in the form which they used and by which they were generally known when notice of marriage was given to the registrar. The names used should appear in the same form on the Society's Form A, the superintendent registrar's authority, the Quaker marriage certificate, and the civil marriage register. If the superintendent registrar has written under a surname some such words as "name changed by deed poll" or "formerly known as Smith", these words must also be used in the civil marriage register if still appropriate and if the couple agree to such description. However such words need not appear in the Quaker certificate which is read out to the meeting. In case of difficulty consult the superintendent registrar or district registrar.

In cases where one or both of the couple has moved address between collection of the authority/schedule and the date of the marriage, the legal register should be completed with the new address and the old one noted in the unofficial margin to the left of the register entry.

Appendix A

To the superintendent registrar
Dear
This letter is to confirm that < is a member of the Religious Society of Friends.
When a non-member wishes to marry according to the usage of the Religious Society of Friends in England and Wales, the Quaker registering officer has to provide a certificate that can be passed to the superintendent registrar when notice is given, as required by the Marriage Act 1949 s.47(2)(b).
No such certificate may be issued when a member of the Religious Society of Friends wishes to marry according to our usage.
Please contact me if you have any queries.
Yours, in Friendship,
Name
Registering officer of <> Area Meeting.

Appendix B

To superintendent registrars

July 2015

Dear Friends

Quaker same-sex weddings

This letter is to confirm that the Religious Society of Friends (Quakers) consents to samesex marriages and the conversion of civil partnerships to marriage (wherever legally possible) throughout Great Britain.

General permission is given for same-sex marriages to be registered by all of our registering officers in England and Wales.

We are pleased that the Religious Society of Friends (Quakers) is a prescribed body under the Same Sex Marriage (Prescribed Bodies) (Scotland) Regulations 2014.

This information can also be found at www.quaker.org.uk/ro on the Quakers in Britain website. In case of any queries on this matter, please contact my colleague Michael Booth (michaelsb@quaker.org.uk / 020 7663 1023) or myself.

In Friendship,

Paul Parker

Recording Clerk



11. Time and place of the meeting for worship

Qf&p 16.46

The meeting for worship for marriage must be fully public and well attended by members of the Society, and it is up to the area meeting to ensure that this will be the case before the meeting is appointed.

At time of writing (2018), marriages in England and Wales have to be conducted within a building, that is, a permanent structure with a roof and walls. Therefore, a marquee in the garden of the meeting house cannot be used for the meeting for worship. This does not apply in Scotland, where a marriage may be solemnised in any place.

For many years, Quaker practice was that meeting for worship for marriage in England and Wales could only take place in a meeting house or other places where regular meetings for worship were held, and within the times prescribed by the Marriage Act 1949, that is, 08:00–18:00. However, the time restriction for marriages has been removed by parliament, and Friends have followed suit; Quaker marriages may take place in any building at any time.

However, if a marriage is to take place other than in a place where a regular meeting for worship is held and/or at a time that would not be described as 'working hours', the area meeting will need to be clear why this is to be the case, and to ensure that a sufficient number of Friends will be able to attend the marriage to ensure that it is rightly held and in the care of the meeting.

Quaker area meetings are not strict geographic boundaries. However, if a couple wish to get married in a building which could reasonably be considered to be in another registering officer's 'patch' as it were, the registering officer who has been approached for the marriage should make contact with the other as a matter of courtesy.

Note that the building (whether a meeting house or other building) cannot be locked during the wedding – it must be a public meeting for worship.

It should be borne in mind that, by arrangement with local elders, it is in right ordering for a marriage to be solemnised during a regular meeting for worship, provided that it is so appointed by the authorising area meeting or local meeting and all the formalities (legal and Quaker) have been completed.

11.1 Marriage of housebound or hospitalised persons

Qf&p 16.36

There is precedent for a Quaker marriage being held in a hospital when one of the couple was seriously ill, was not expected to recover and could not be moved to the place where the marriage would normally have been solemnised. These exceptional arrangements require close consultation between the registering officer, the area meeting clerk, the Recording Clerk and the superintendent registrar. Therefore the Recording Clerk's Office should be consulted immediately if such a marriage needs to take place (see Section 21: Contacts). If it is out of office hours, then do try using facebook or your Quaker contacts to try to find a way of getting a message through.

We should all be working to enable the marriage to take place, as such a marriage can bring great comfort to each of the couple.

11.1.1 In England and Wales

Legislation (Marriage (Registrar General's Licence) Act 1970) provides for a marriage to take place in circumstances where one of the couple is seriously ill and is not expected to recover. Similar provisions allow for the conversion of a civil partnership to a marriage where one of the couple is seriously ill and is not expected to recover (Marriage (Same Sex Couples) Act 2013).

If you receive an enquiry about a marriage or a conversion in such circumstances, contact BYM staff as noted in section 21. You will need to work closely with the Recording Clerk's Office to ensure that our Quaker processes are followed, and with staff at the register office of the district in which the marriage is to take place, who will undertake the necessary legal preliminaries. You will also need to know your area meeting's between-meetings procedures. A hospital or hospice chaplain may be able to offer assistance and advice throughout this process.

The couple will need a letter from a medical practitioner stating that:

- The doctor is in medical attendance on the person concerned.
- The person is seriously ill and is not expected to recover.
- The person cannot be moved to a place registered for marriages.
- The person understands the nature and purport of the marriage/civil partnership ceremony.

The doctor must include their qualifications as registered by the General Medical Council, which the (deputy) superintendent registrar will check.

If either of the couple has been married before, they will need to provide documents proving that they are free to remarry, i.e. a decree absolute, foreign divorce document with English translation, or dissolution document (from a previous civil partnership), or a death certificate if the previous spouse of either of the couple has died.

Marriage by Registrar General's licence will usually be at a home address, hospital or hospice. The marriage may be by civil ceremony or according to the rites of any non-

Anglican denomination or according to the usages of the Jews or Society of Friends. (The Registrar General cannot grant a licence for a marriage to be solemnised according to the rites of the Church of England or the Church in Wales and where a couple in a similar situation wish to be married according to those rites they should be advised to apply for a special licence of the Archbishop of Canterbury, which the church will help them to do.)

Notice of marriage must be given by only one of the couple to the (deputy) superintendent registrar of the district in which the marriage is to be solemnised. This will usually be at a registration office, but notice may be attested manually at the home, hospice or hospital.

The (deputy) superintendent registrar must be satisfied in the usual way that there is no lawful impediment to the marriage, whilst exercising the tact and sympathy the circumstances of the case may call for.

No residential qualification is required. Notice can be given and the marriage can take place in a district where neither of the couple usually resides.

Where one of the couple is under the age of 18 years, consent will usually be required from parents/guardians. However, if the Registrar General is satisfied that the consent of a person cannot be obtained because of absence, inaccessibility or disability, he may dispense with the need for the consent.

Once the notice has been taken, if all necessary documents have been seen, the Registrar General will grant his licence and inform the (deputy) superintendent registrar of the decision. There is only one licence to cover the couple, rather than the usual two superintendent registrar's certificates.

A fee of £15.00 is payable to the Registrar General in respect of the issue of licence for marriage or civil partnership (refundable if the licence is not granted).

Once a Registrar General's licence is granted, the marriage can take place immediately (there is no minimum waiting period) or at any time within one month. After one month the licence will expire. The marriage may only be solemnised at the place shown on the licence. If the ill person is moved (e.g. to home or to a different hospital), a fresh notice must be given and a new licence obtained for the new location.

If the conditions for registering a marriage by Registrar General's licence cannot be met for any reason, it is possible that the conditions for a reduction in the 28-day notice period might apply. In such a case, your local (deputy) superintendent registrar will be able to provide further advice.

In addition, the Marriage (Registrar General's Licence) Act 1970 provides for marriages to take place in similar circumstances (often known as deathbed marriages) but without the need for one clear day to elapse between the time notice is given to the superintendent registrar and the issue of his certificate and licence. A request for the issue of the Registrar General's licence should be referred immediately to the superintendent registrar. The Marriage Act 1983 makes provision for the marriage of housebound and detained persons in England and Wales.

11.1.2 In Scotland

Only in exceptional circumstances will the Registrar General authorise a marriage to take place if 29 days' notice has not been given.

If you receive an enquiry about a marriage or a civil partnership conversion in such circumstances, contact BYM staff as noted in section 21. You will need to work closely with the Recording Clerk's Office to ensure that our Quaker processes are followed, and with staff at the register office of the district in which the marriage is to take place, who will undertake the necessary legal preliminaries. You will also need to know your area meeting's between-meetings procedures.

12. Meetings for clearness

Qf&p 16.37-39

Meetings for clearness have a long history within the practice of the Society of Friends worldwide. They are used by individuals seeking "clearness on changes in their life, for example, a career change or when seeking membership of the Society. They have also been at various points in the Society of Friends' history as a part of the marriage process. Originally they were used to ensure that the persons contemplating marriage were clear of any encumbrance. Now they are most commonly used to help couples seeking a Quaker marriage to test whether marriage within the practice and understanding of the Society of Friends is right for them.

Across 70 area meetings within BYM, there are between 40 and 50 marriages a year. With these figures it is likely that for many proposed marriages according to the manner of Friends neither the couple nor many of the Quakers involved with the arrangements will have experienced being present at such an occasion. A meeting for clearness can be a helpful way forward to discern the practical, spiritual and emotional impact on those taking part, especially in relation to the wish for a Quaker wedding, rather than any other form of marriage ceremony. It is a helpful way to explore the testimonies to marriage, simplicity, equality and integrity and their bearing on the arrangements for the forthcoming event and for the couple themselves and implications for their future life together.

However, in Britain Yearly Meeting there is currently no one model for how meetings for clearness for marriage are used; the practice is at the discretion of the area meeting and the registering officer.

Some area meetings make an obligatory meeting for clearness part of the marriage process, often calling them "meetings for marriage" rather than "clearness". In these cases, the registering officer may appoint the people (usually elders or overseers) who attend the meeting for marriage, or the couple may choose the participants, however, these should usually include at least one elder. The focus of the meeting is the rightness of a **Quaker** marriage, rather than whether the couple should get married at all, although it is to be expected that many aspects of the couple's relationship may come up in the course of the meeting. It should also include an explanation of a Quaker wedding especially if neither of the couple has been to a Quaker wedding.

The assumption in this case is that a meeting for clearness/marriage will take place as part of the normal practice of the area meeting has advantages. Having a formal process ensures that the experience of undertaking meetings for clearness in a sensitive way can be built up. If all couples undertake a meeting for clearness as part of the marriage process, then there is no danger of a couple feeling singled out if they are asked to undertake one because they have lesser connection to the Society of Friends, for example. The signing of Form(s) B/C can be part of the conclusion of the meeting for clearness/marriage thereby ensuring that the registering officer knows the people who are signing the Form(s) and that all the appropriate issues have been raised.

The meeting will help the couple, the registering officer, and the local meeting to gain a sense of whether a Quaker wedding at this time is appropriate for the couple, however, a meeting for clearness/marriage should not feel to the couple like a "test" that they have to pass, either in relation to their knowledge of Quaker processes and values, or indeed their own relationship. It needs therefore to be handled with great sensitivity.

If the couple themselves ask for a meeting for clearness around their marriage, it is usual for them to choose the people who take part, which may or may not include the registering officer.

Some registering officers make the sort of enquiries and consideration that might be part of a meeting for clearness/marriage an integral part of the first or second meeting with the couple, a meeting usually conducted with their assistant or deputy or with an elder of the area meeting, and which may itself have the depth of a meeting for clearness. The registering officer may offer a meeting for clearness/marriage as well but it will be at the couple's behest, not the area meeting's, and can take place at any stage during the preparations for the marriage. If registering officers and their area meetings are content that this practice is working for them, and that proper process is being followed, then there is no obligation to move to the assumption of a meeting for clearness.

Meetings for clearness, if not an assumed part of the process, may be undertaken whether one or other of the couple have been married before or where neither couple has a close connection to the Society of Friends (see section 13: Cases requiring special care). The decision on whether this is needed will be the registering officer's.

Any meeting for clearness will normally take place after the couple have received Forms A (and B/C if non-members).

12.1 Suggested stages leading to a meeting for clearness

During the first meeting between the couple and the registering officer it will be helpful to establish the extent of the Quaker connections for both partners and their reason for making this request. A brief outline of their plans to date is also helpful at this stage. It is also important for the registering officer to clarify whether both are free to marry and ascertain the necessary details surrounding any previous marriage (see section 2: The application process for more on this first meeting).

The registering officer explains to the couple that the local meeting where the wedding will take place will be involved in the holding of the meeting for worship appointed for that purpose. Furthermore the marriage and the commitment being made is considered to be 'in the care of the meeting' so Friends share in the preparations for the event. This is likely to be a rare or even new experience for most and each marriage is special for the couple and unique to them. The registering officer sets out the clearness practice of the area meeting and invites the couple to consider names for the meeting for clearness, as well as bringing the names of possible elders and overseers who might take part.

12.1.1 How many? Where? How long?

Usually between two and four other Quakers, including elders and overseers, mainly from the local meeting where the marriage will take place, are invited, plus the registering officer, who may facilitate the meeting or invite another Friend to do so. It is important that the venue is a place where everyone can feel comfortable and relaxed so any place that meets these criteria: maybe in a home or a meeting house. It will last for around one and a half hours and no more than two hours.

12.1.2 Preparation for everyone

It will be helpful if everyone attending has read chapter 16 of *Quaker faith & practice* and the Quaker leaflet about weddings. The couple will consider carefully why a Quaker wedding is important for them. General information about meetings for clearness is also available from the BYM website (www.quaker.org.uk), and some meetings have produced their own leaflets for the couple and participants (see Appendix B).

Qf&p 12.22–25 gives more helpful information about the holding of meetings for clearness in general. Registering officers who are inexperienced in holding such meetings are encouraged to consult with other registering officers.

The couple should be closely involved at all stages and should be encouraged to consider beforehand questions they wish to ask, and what they might want/expect from the meeting.

12.1.3 The meeting

The registering officer will welcome everyone and introductions can be made around the group, followed by about ten minutes of opening silent worship. The facilitator reminds everyone of the confidential nature of the meeting and introduces the purpose of the meeting: to explore the wish of the couple for a Quaker wedding and to consider how this may be taken forward by everyone present. Attentive listening and time for reflection are the significant ingredients for a meeting for clearness. As the meeting progresses it may be helpful if the facilitator gives feedback in the form of: 'It seems to me that....' '...is this how you understand it?'

12.1.4 Topics to be considered

It will be helpful if the registering officer outlines the form the meeting for worship appointed for the marriage will take, for the benefit of all present. Yearly meetings in North America have long made use of meetings for clearness for couples planning to marry, and many have useful advice in their books of discipline for topics that might be considered.

Each partner may be asked why they are requesting to marry in this way and how they reached this decision, and their understanding of the significance of the marriage declaration. If there has been a previous marriage which ended in divorce or a previous longstanding relationship it will be helpful to explore the history surrounding this and any emotional and practical considerations there may be, and especially if

children are involved. The couple's relationship with the local meeting will need to be explored and how this will be deepened. Wherever possible the couple should attend meeting for worship as often as they are able prior to the marriage and afterwards too if practicable. The couple may wish to explore where they will turn for support in times of difficulty. Knowledge of Quaker practices and values will be an important topic for consideration.

Towards the end the facilitator will sum up their sense of where the meeting has reached. Occasionally it may be beneficial to hold a further meeting.

A helpful conclusion to the meeting could be a reading of the following:

"Our life is love, and peace, and tenderness; and bearing one with another, and forgiving one another; and not laying accusations one against the other; but praying one for another, and helping one another up with a tender hand."

Isaac Penington, 1667 *Qf&p* 10.01

13. Cases requiring special care

(Especially remarriage of divorced or widowed persons and applicants with lesser connections to the Society of Friends)

Qf&p 16.13 and 16.40

13.1 Remarriage of widowed or divorced persons

The request to marry from those who have been divorced should be treated sympathetically, but with great care both for the couple and for the meeting in which they wish to be married. It is not recommended that a standing committee for consideration of such applications be created – when rarely used standing committees tend to lack cohesion. A better practice would be for the registering officer to consult a few Friends in good standing (drawn from the area meeting elders and overseers) and when reporting to area meeting, indicate which Friends have been consulted.

A meeting for clearness may also be used (see section 12: Meetings for clearness). The registering officer needs to be clear that applicants who have been married before are 'clear' of previous relationships, whether through a meeting for clearness with the couple in either of their own meetings or a meeting arranged through elders and overseers, and that issues such as the welfare of any surviving children of previous relationships have been discussed between the couple.

The registering officer will need to have sight of the divorce papers early in the process, ideally soon after the first meeting with the couple. A registering officer should not sign Form F before a decree nisi is made absolute. However, if an area meeting (or local meeting if the power to appointing meetings for worship for marriage has been delegated) is held shortly before a decree absolute is expected and will not meet again before the date of the proposed marriage, the meeting for worship can be appointed by the clerk (see *Qf&p* 16.44), but there is no reason why the area meeting should not minute the names of the Friends expected to attend should the marriage be appointed.

Similar care is need when one or both of the couple has been widowed. The registering officer will need to be clear that a widow or widower planning to marry again is emotionally clear to do so, and that the impact of the marriage on any children of the previous marriage has been considered. Registering officers should ensure that they have sight of any death certificate at an early stage.

See also Qf&p 22.73–79 for extracts on the ending of relationships

13.2 Applicants with lesser connections to the Society of Friends

With the increasing availability of information about wedding venues it is possible for an enquiry to reach a registering officer from a couple unfamiliar with the Quaker way. Quaker marriages are intended for members of the Society of Friends or regular attenders, or those who may be considered to be 'in unity with its religious nature and witness' (*Qf&p* 16.17). Sometimes an enquiry may come from a partner who grew up

in the Society or went to a Quaker school or has other associations with Quakers, or from a same-sex couple who wish to have a religious marriage. The registering officer has a variety of strategies to follow before any decision is made about moving forward with the request.

Quaker faith & practice 16.12 is an important paragraph in this connection. Friends speak of marriage 'in the care of' the meeting. First the meeting where the marriage is celebrated must care for the preparations for marriage...... secondly 'every meeting has a pastoral responsibility for the care of all marriages within it......'

In explaining about the responsibilities laid upon Friends, the registering officer can suggest that in order to make this request the couple themselves should consider their own commitment to the procedures and the Society of Friends. First and foremost this could be to attend meeting for worship in order to be reminded of or become familiar with the spiritual and corporate nature of worship and to become known to those Friends who may also be attending the marriage to create a Quaker presence. At a later date when the couple have had time to read about Quaker worship and arrangements for marriage and have attended meeting for worship regularly then the registering officer may consider offering a further meeting and the first stage of Quaker procedure.

Bear in mind that this marriage may be the start of a relationship between the Society of Friends and one or both of the couple, and care and tenderness should be exercised accordingly.

13.3 Forced or sham marriages, or those where there is concern about mental capacity

In very rare cases, a registering officer may have a concern about the mental capacity of one or both of the couple to enter into a marriage or that the marriage itself is forced or a sham marriage. The registering officer should seek the support of elders in the meeting as soon as they have this concern, and contact the Recording Clerk's Office. The *Guide for Authorised Persons*, referred to in 5.2.1, gives guidance on how to proceed in such cases (www.gov.uk/government/publications/a-guide-for-authorised-persons).

14. Marriages when one or both of the couple are resident outside Great Britain

Great care needs to be exercised in cases where it is not possible for the registering officer to interview either of the couple before the wedding. In some cases it may be possible to consult with the clerk of the appropriate yearly meeting to ask for the names of suitable Friends to interview the applicant(s) or conduct a meeting for clearness. The Recording Clerk's Office should be contacted for advice at an early stage when such a marriage is planned.

Note that Northern Ireland, the Isle of Man and the Channel Islands are not part of Great Britain. If anyone getting married is normally resident in any of these places, then they should seek advice about the civil steps they need to follow.

15. Two religious ceremonies

It is not possible for a couple to have two legal marriages on the same day.

In Scotland, only the first ceremony constitutes the legal marriage. The district registrar issues the marriage schedule for this ceremony, which is the only one that can be recognised as legally valid and is thus the one that is registered. If, in Scotland, a Quaker meeting for worship is held following another religious ceremony, the registering officer is advised to take care that no one gains the impression that this constitutes a legal marriage (see section 16: Meetings for commitment and other ceremonies).

In England and Wales, it used to be possible to have two legal marriages on the same day, for example a church and a Quaker meeting. However, this is no longer the case, as the law has been changed. A couple will have to choose which marriage they wish to be the one reported to the state and which will be a blessing ceremony or a normal meeting for worship.

If the couple decide that the Quaker one is not the formal wedding, then you will need to be careful not to permit the Quaker marriage certificate to be used and any certificate signed by all present must be careful not to suggest that the wedding itself has been authorised by the proper officers of the Society of Friends. (See section 16: Meetings for commitment and other ceremonies.)

It is possible for a church (or other religious body) and Quaker ceremony to be combined, with the agreement and sensitive negotiation with the registering officer, ministers and elders of each community, but it will need to be clear about which body is registering the marriage for legal and reporting purposes. Advice should be sought from the Recording Clerk's Office in such an instance.

16. Meetings for commitment and other ceremonies

See Qf&p 16.66-16.67

A registering officer may be approached by couples wanting some form of commitment ceremony within a meeting for worship which does not have any element of the legal process within it. Same-sex marriages between July 2009 and 28 March 2014 (in England and Wales) and July 2009 and 30 December 2014 (Scotland) came into this category but now all marriages under Quaker auspices have both the legal and Quaker elements within them.

However, it may be the case where a couple have already married in a civil or religious (not Quaker) ceremony that they wish to celebrate within a meeting for worship as well. In other cases, the couple may have some reason not to get legally married but may still wish to have a celebration of their commitment.

Such meetings are properly under the care of local elders but it could be beneficial if the registering officer is aware of any such occasions as their input may be sought by elders.

In any conversations there may be with elders, the registering officer will wish to stress that on the occasion of a meeting for worship of this nature it should be absolutely clear that it is not a marriage according to Quaker usage. That said, it is clearly desirable that all that can be done should be done to ensure that the wishes of the couple are met and that they feel the support of the gathered group.

If the couple wish to make a declaration, it is desirable that it should be in terms which are confirmatory (e.g. "Friends, in the presence of this meeting I wish to confirm that I have taken my Friend..."). If the precise words of the declaration in the form used in a marriage according to our usage are seen to be very precious to the couple, the situation may be met by a statement at the outset that the meeting for worship is in confirmation of an earlier civil marriage, or marriage according to other usage.

For example "Friends, at our civil partnership/marriage earlier on [date], I took this my partner/spouse/husband/wife AB, promising, through divine assistance, to be unto her/him, a loving and faithful partner/spouse/husband/wife, so long as we both on earth shall live."

(With the variations in section 4: The declaration). The Quaker certificate could then read:

AB of [address] or [parentage], and CD of [address] or [parentage], following their marriage/civil partnership at [place] on [date] were present at a meeting for worship appointed by [name of local meeting] meeting of the Religious Society of Friends held at [place] on [date]

In the course of the meeting, taking each other by the hand, AB said:

CD said:

Followed by the rest of the certificate wording as set out in *Qf&p* 16.58–59.

London Yearly Meeting 1944 stated clearly that the Quaker certificate of marriage is to be used only in the case of marriages according to our usage since (among other reasons) the certificate states that "the proceedings were allowed by the proper officers of ... area meeting".

If some written record is desired it can be drawn up in a confirmatory way, saying that following the legal marriage a meeting for worship was held at such-and-such a place on such a day, that AB and CD made declarations confirming the marriage to one another, and that those present have signed the document as a token of their support. Advice on wording is available from the Recording Clerk's Office.

If any potential difficulties over proposed meetings for worship should prove unresolvable between the elders and the couple, the registering officer should advise that the matter be laid before the area meeting.

Any minutes agreed by the local or area meeting recording such a ceremony should be clear either in wording or in the omission of certain words, that the ceremony was not a marriage allowed by the proper officers. These ceremonies should not be entered on the annual extract of marriage returns to Friends House, neither should they be recorded on the tabular statement.

17. Responsibilities of the area meeting

17.1 Appointment of the meeting for worship

Qf&p 16.21, 16.41-45

Meetings for worship for marriage are appointed by the area meeting, unless an area meeting has specifically delegated this responsibility to one or more of its local meetings. This will only be done where the area meeting can be assured that the local meeting has sufficient understanding of the process, can ensure that enough Friends will be available to attend any marriage, and overall, is capable of discharging the responsibility. This delegation should be reviewed every few years. In any case where a local meeting has this responsibility but where there is any issue in relation to a specific marriage, the area meeting should take over the responsibility for the appointment of the marriage.

The registering officer should be informed by the area meeting clerk if any of the constituent local meetings may appoint a meeting for worship for marriage.

The appointing meeting (whether area or local meeting) should make sure that a sufficient number of Friends are able to attend any meeting for worship for marriage.

Registering officers should be aware of their area meeting's process for making between meetings decision, especially since many area meetings no longer meet monthly, and in exceptional cases, decisions on appointing meeting for worship for marriage may be needed. Knowledge of the schedule for area meetings will help in the planning process.

17.2 Appointing the registering officer and deputy

Qf&p 16.22

Registering officers should be appointed by each area meeting to be responsible for Quaker marriages within their area meeting. The area meeting clerk has the responsibility to notify the Recording Clerk's Office, who in turn notifies the authorities as detailed in section 6.1 (above).

Many area meetings also appoint a deputy or assistant registering officer, to aid the registering officer in his or her duties. However, in England and Wales, an assistant or deputy registering officer may not sign the marriage registers; only formally appointed registering officers may do so. In Scotland it is possible for area meetings to appoint deputy registering officers, whose names should be notified to the Registrar General for Scotland, after which they may act as registering officers.

In the event of the sudden death or incapacity of a registering officer the Recording Clerk must be consulted immediately. It may be necessary to hold a special area meeting to appoint a new registering officer. The deputy or assistant registering officer, who will have had some training, may be formally appointed as registering officer in this eventuality, which is another advantage in appointing a deputy or assistant. A temporary appointment of the registering officer from a neighbouring area meeting may be possible.

See section 6: Role and appointment of the registering officer for more on this.

17.3 Recording the appointment and accomplishment of marriages in the minutes of the meeting

Qf&p 16.63

It is normally the area meeting which appoints the meeting for worship for marriage (unless this has been formally delegated to a local meeting), and the request for the appointment of the meeting for worship is sent by the registering officer on Form F soon as possible after Forms A (and B/C if required) have been completed.

It is incumbent on the area meeting to make sure that a sufficient number of Friends from the area meeting intend to be present at the meeting for worship for marriage.

Once the meeting for worship has been appointed by minute of the area meeting, the clerk will return to the registering officer Part II of Form F giving confirmation and the registering officer sends Part III to the couple advising them of the decision.

After the wedding, Form H reports to area meetings both that the marriage has been solemnised and that it has been legally registered. The registering officer sends copies of Form H to the area meeting within which the meeting for worship for marriage took place, and to the area meetings where one or both of the couple are in membership, if that is different from where the marriage took place (this could require reporting the marriage to three different area meetings).

The area meetings that receive Form H should minute the accomplishment of the marriage in the minutes of the area meeting, giving the names of the couple, their membership status, and the date and place of the marriage.

If someone getting married is in membership, but is moving house around the time of marriage, it will appropriate for the registering officer to raise with them at some point in advance of the marriage the question of transferring their membership to a more appropriate meeting after the marriage has taken place.

17.4 Reporting the marriage

Qf&p 16.61

The registering officer is responsible for sending the marriage extracts to the Recording Clerk's Office, details of marriages are no longer requested on the tabular statement.

18. Responsibilities of local meetings

Qf&p 16.47 and 16.49

Although the meeting for worship for marriage is formally appointed by the area meeting, the local meeting is the body under whose care the marriage takes place. It is therefore essential that elders/overseers are involved in the preparation from an early stage, and that the meeting as whole is notified formally as soon as possible. This will normally be when Form E (public notice of intention) is read out after meeting for worship.

In some meetings, the intended marriage goes to the local business meeting as an item on its agenda, so that the meeting can collectively make sure that functions such as doorkeeping are covered, and that a good number of Friends, sufficient to ensure the right holding of the meeting for worship, intend to be present. Although no formal minute needs to be sent to the area meeting from this item, it is helpful to area meeting to know that the local meeting is at one with the proposed marriage and that plans are being made, and how many Friends intend to be there.

The registering officer could in this case write to the clerk asking for the item on the local business meeting agenda, giving the salient details (names, date, etc.), and reminding the local meeting that the area meeting appoints the meeting for worship for marriage, but the marriage takes place under the care of the local meeting who also need to handle some practicalities (and spell out what those practicalities are).

A possible minute from the local meeting might read:

The registering officer informs us that the area meeting will be asked to appoint a meeting for worship for marriage for the solemnisation of the marriage of (name) (membership status) and (name) (membership status) to be held in this meeting house (or address of other place where the marriage is to be held) on (date) at (time).

We endorse this request. If the meeting for worship is so appointed:

- we note that at least (number) Friends intend to be present
- elders have appointed two of their number to close the meeting
- we ask (name) to act as doorkeeper.

[and any other matters that seem to be relevant]

A copy of this minute is to be sent to area meeting.

If a registering officer adopts this procedure, the dates of local business meetings also need to be factored into the timetable. A gap in local business meeting dates should not hold up the request for the appointment of the meeting for worship for marriage by the area meeting, as the local meeting can consider the practicalities after the meeting for worship has been appointed.

It is not, however, essential for the intended marriage to come to a formal local meeting for business; the practicalities and arrangements may be carried out by elders directly.

19. Civil partnerships

Between July 2009 and 28 March 2014 in England and Wales, and July 2009 and 30 December 2014 in Scotland, same-sex marriages could take place within Quaker meetings, as long as a civil partnership had also taken place either before the meeting for worship in a register office, or within the meeting for worship of marriage, where the Quaker meeting house had been registered with the local authority for the holding of civil partnerships.

Since the above dates, all couples are able to marry following the same processes, and with the marriage being recorded in the same way. Therefore, Britain Yearly Meeting has decided that civil partnerships should no longer take place within Quaker meeting houses, and that any registration will simply be allowed to lapse, rather than being renewed when it expires.

19.1 Conversion of civil partnership to marriages

Qf&p 16.16

Same-sex couples who are civil partners and wish to convert this to a marriage in a Quaker meeting for worship may do so, where this is permitted by law. The Recording Clerk's Office must be consulted at the earliest point where this is requested. Processes have been developed for the conversion of a civil partnership into a marriage under the auspices of a Quaker meeting, which permit some leeway. These can be obtained from the Recording Clerk's Office on request. See sections 8.1.1 and 8.2.1 for more details.

In 2013 and 2014, laws were passed that enabled same-sex marriages to take place. Same-sex marriages were possible in England and Wales from 29 March 2014 and in Scotland from 31 December 2014. Conversions from civil partnerships were possible in England and Wales from 10 December 2014 and in Scotland from 16 December 2014.

When the ability to convert was introduced, only civil partnerships registered in Scotland could be converted into a marriage in Scotland and equally a civil partnership in England or Wales can only be converted into a marriage in England or Wales. This is still the case in England and Wales.

In Scotland it is now possible to convert a civil partnership into a marriage regardless of the place or the original civil partnership (or equivalent in other jurisdictions). It is not yet known how a conversion in Scotland of a civil partnership contracted in England or Wales will be regarded by the civil authorities in England and Wales.

20. Checklists

20.1 Checklist 1: Matters to be discussed with the couple

or officerior is mattered to be allocated with the ocupie
Make sure they have made contact with elders of the meeting where the wedding is to take place, and have checked the meeting house is available at the date and time desired.
□ Information about a Quaker wedding: couples often send out the leaflets 'A Quaker Wedding' and 'Your first time in a Quaker meeting' with their invitations or have the information from these leaflets on their wedding websites.
□ Numbers: The couple should be asked at an early stage of the number expected so that local Friends are aware of the size of the wedding to be supported spiritually and practically. On seating arrangements, it should be decided where they wish to sit, where elders and the registering officer will sit (both these need to be in good view of the meeting as a whole), and whether reserved seats are needed for immediate family/friends/witnesses. The couple should also be asked if they are expecting children or babies at the wedding and if children are expected, they are reminded that they will need to make arrangements.
□ Seating: How the meeting house is to be arranged, including the reserving of any seats, and who will do this, and when.
□ Entrance: Do the couple want to come into the meeting room with their guests, or wait till there is a gathered silence to come into? Elders need to be briefed accordingly.
□ Dress: It is appropriate to ask about their intentions and to remind them gently of the Quaker testimony to simplicity, if necessary.
□ Flowers: If either or both of the couple are to carry flowers, they should be placed on the central table during the meeting for worship.
□ Signing the Quaker certificate: It is helpful for the couple to assign someone as the "keeper of the certificate" to oversee the signing of the Quaker certificate and encourage all those present to do so at the conclusion of the meeting for worship. The couple should supply lightfast pens for signing, but registering officers may find it helpful to have a couple of these with them. It should also be clear who will take the certificate away at the end of the wedding.
□ Presents: It is also helpful for a guest to be designated to take care of any presents brought to the meeting house.

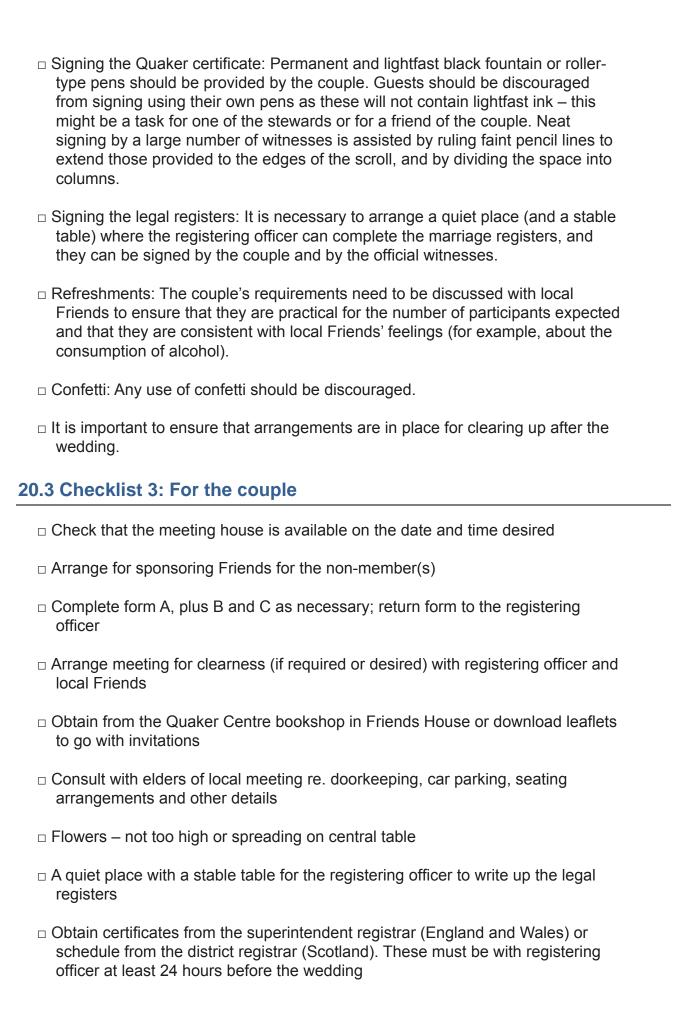
□ Signing the legal certificate: The registering officer will go to the room assigned

to write out the legal register and certificate at the conclusion of the meeting, and a person (possibly the registering officer's partner or an elder) should be assigned to gather the couple and their two witnesses once the registering officer is ready for them. The couple need to be aware that this will happen and not stray too far from each other or their witnesses until this has taken place.

20.2 Checklist 2: Matters to be considered with local Friends concerning the meeting for worship

- □ Elders: Once elders have been appointed for the meeting of worship for marriage, it is helpful for the registering officer to have a conversation about the arrangements with them (a meeting for this purpose with the couple present may also be helpful.)
- Doorkeeping: It is common that the majority of people attending a wedding have never been into a Friends' meeting house and have never attended a meeting for worship. They may be approaching the wedding with some apprehension. It is, therefore, important that the local meeting arranges for a doorkeeper to be present well before the first guest is expected to arrive. This Friend should be good at welcoming people and putting them at their ease. There should be enough local Friends on hand to direct visitors to cloakrooms, toilets and the meeting room. Generally there will also need to be some arrangements in place for welcoming latecomers.
- □ Car parking: Local car parking arrangements should be clarified beforehand and notified to guests with the invitations to the wedding.
- Presents: Guests may bring bulky presents to the meeting for worship. There should be secure arrangements for taking care of them and for conveying them to the couple after the wedding.
- □ Stewards: Guests are likely to be uncertain where they should sit in the meeting room and it may be helpful to have more than one person at the door to help with distributing them throughout the room.
- □ Seating: Seats need to be reserved for the couple, for their official witnesses and for the registering officer. In addition seats may be reserved for certain relatives and friends. Reserved seats need to be indicated in some way, or stewards should be briefed to ensure that they remain vacant. The elders who are to close the meeting should sit together where they can be seen by the registering officer.
- □ Flowers: Local Friends may be glad to help with providing flowers in the meeting house. Any flowers on the central table should not be too dominant. Those arranging the flowers will need to know if either or both of the couple plan to carry flowers that are to be placed on the central table during the meeting for worship. If there are to be flowers in water on the central table, bear in mind they should be kept well away from the certificate.

- Music: Any wishes of the couple with regard to music should be discussed with local elders. It can help the gathering of the meeting without talking if there is some appropriate music while guests are entering the meeting room, as long as someone who is familiar with Friends' practices is looking after any equipment. Similarly there may be occasions on which it is appropriate to have some music during the signing of the certificate by guests following the conclusion of the meeting for worship. The programmed use of music during the meeting for worship itself should only occur with the agreement of elders.
- □ Introduction to the meeting: It is common for guests to be welcomed and for the meeting to be introduced as soon as the couple has entered. It is helpful for local elders to know who is going to do this; it is usually the registering officer. Sample introductions are given in Appendix C.
- □ Children: If possible, children should be encouraged to remain in the meeting and parents may need reassurance about the appropriateness of this. If parents wish to take their children out, they should be asked not to do this until after the declarations. If the couple are expecting many children to attend, the local meeting may wish to provide a crèche facility, or the couple may make their own provision using the children's room of the meeting house if there is one.
- □ Length of the meeting for worship: Although the closing of the meeting is a matter for elders, registering officers may be asked for guidance. Bearing in mind that many present may not have attended a silent meeting previously, most weddings last rather less than an hour, about 45 minutes being usual.
- □ Photographs and recording: Photographs and video recording during the meeting for worship should normally not take place, and it is desirable for reference to be made to this during the introduction to the meeting. However, there may be occasions when the declarations and the reading of the certificate have been recorded (or a live feed webcam and Skype used) for the benefit of absent relatives, following careful arrangements made with local Friends and with the permission of the registering officer. Any recording or filming must be unobtrusive and not disturb the meeting for worship. It may be appropriate to announce a time for taking photographs of the couple at the close of the meeting. If a professional photographer is invited it is essential that a full briefing be given by the registering officer about what is permissible. It may be possible, at the registering officer's discretion, to invite one person to photograph the signing of the legal marriage registers. But note that clear advice is given by the GRO that no details of any other marriage should be visible in a photo.
- Announcements: At the close of the meeting it is common for an elder to make any necessary announcements, for example about the signing of the certificate and about the serving of refreshments.



□ Agree and arrange order of entry into meeting/welcome at door
□ Introduction to wedding – who will do this? Are there specific things it needs to contain, such as arrangements for children?
□ Wording of declarations – which alternatives may be used (the Quaker certificate must match the declarations used)
 Quaker certificate commissioned or written out, and checked, and pens provided (with lightfast or record ink)
□ Prompt cards for declarations if needed
□ Signal between the couple for making declarations agreed
□ Names of witnesses supplied to registering officer in writing
□ Elders to close the meeting
0.4. Chaptelet 4. For the wedding dow for registering officers
0.4 Checklist 4: For the wedding day for registering officers
The following is a list of items that might be taken on the day of the marriage, followed by a list of points to check at the meeting house:
The following is a list of items that might be taken on the day of the marriage, followed by
The following is a list of items that might be taken on the day of the marriage, followed by a list of points to check at the meeting house: The two official marriage register books (or the marriage schedule for weddings in
The following is a list of items that might be taken on the day of the marriage, followed by a list of points to check at the meeting house: □ The two official marriage register books (or the marriage schedule for weddings in Scotland)
The following is a list of items that might be taken on the day of the marriage, followed by a list of points to check at the meeting house: The two official marriage register books (or the marriage schedule for weddings in Scotland) The book for certified copies of marriage register entries (not in Scotland) Keys to safe to retrieve the above
The following is a list of items that might be taken on the day of the marriage, followed by a list of points to check at the meeting house: The two official marriage register books (or the marriage schedule for weddings in Scotland) The book for certified copies of marriage register entries (not in Scotland) Keys to safe to retrieve the above An envelope for the official certificate (or for the marriage schedule)
The following is a list of items that might be taken on the day of the marriage, followed by a list of points to check at the meeting house: The two official marriage register books (or the marriage schedule for weddings in Scotland) The book for certified copies of marriage register entries (not in Scotland) Keys to safe to retrieve the above An envelope for the official certificate (or for the marriage schedule) Forms A, B/C, E, F and G The authorities/'blues' from the superintendent registrar (the schedule for
The following is a list of items that might be taken on the day of the marriage, followed by a list of points to check at the meeting house: The two official marriage register books (or the marriage schedule for weddings in Scotland) The book for certified copies of marriage register entries (not in Scotland) Keys to safe to retrieve the above An envelope for the official certificate (or for the marriage schedule) Forms A, B/C, E, F and G The authorities/'blues' from the superintendent registrar (the schedule for Scotland)
The following is a list of items that might be taken on the day of the marriage, followed by a list of points to check at the meeting house: The two official marriage register books (or the marriage schedule for weddings in Scotland) The book for certified copies of marriage register entries (not in Scotland) Keys to safe to retrieve the above An envelope for the official certificate (or for the marriage schedule) Forms A, B/C, E, F and G The authorities/'blues' from the superintendent registrar (the schedule for Scotland) Cards with the wording of the declarations which the couple will use A board on which the Quaker certificate is to be mounted and drafting tape or

 A pen or pens filled with record ink (to be used for all entries and signatures in the official register)
□ Permanent black pens for use by those signing the Quaker certificate
□ A pencil and pencil eraser
□ A copy of Quaker faith & practice and the current version of Chapter 16.
The registering officer will want to check through the following points on arriving at the meeting house:
□ check the positions of reserved seating;
 place the cards with the declarations on the table where the couple will see them (historically, it was customary for the man to be on the right and the woman on the left.)
□ mount the Quaker certificate on the board (unless the couple are doing this)
 brief the doorkeeper and stewards about their duties, especially about watching over the signing of the Quaker certificate
 brief whoever is to take charge of the certificate when all have signed it, and whoever is to take charge of any presents
identify those who will witnesses the Quaker certificate during the meeting for Worship and tell them where to sit, brief them about the procedure for signing that certificate. (Note that these need not be the same people as the official witnesses who will sign the civil document)
□ identify the two official witnesses and tell them where to sit, brief them about the procedure for signing the legal certificate after the wedding
□ check the arrangements for the place where the registers are to be entered up and signed
□ talk with the couple and reassure them that all arrangements are complete; confirm with them the arrangements for entering the meeting room

21. Contacts and resources

Recording Clerk's Office of Britain Yearly Meeting

Michael S Booth
Church Government Advisor
Friends House
173 Euston Road
London
NW1 2BJ
michaelsb@quaker.org.uk
020 7663 1023

Recording Clerk

Paul Parker rc@quaker.org.uk 020 7663 1161

In an emergency we can be found on Facebook, or use any Quaker connections you or your meeting has to try to contact us.

General Register Office

GROcasework@gro.gsi.gov.uk 0300 123 1837

For supplies such as certificates

General Register Office
Registration Supplies
Southport
PR8 2HH.
0151 471 4810.
registration.supplies@gro.gsi.gov.uk

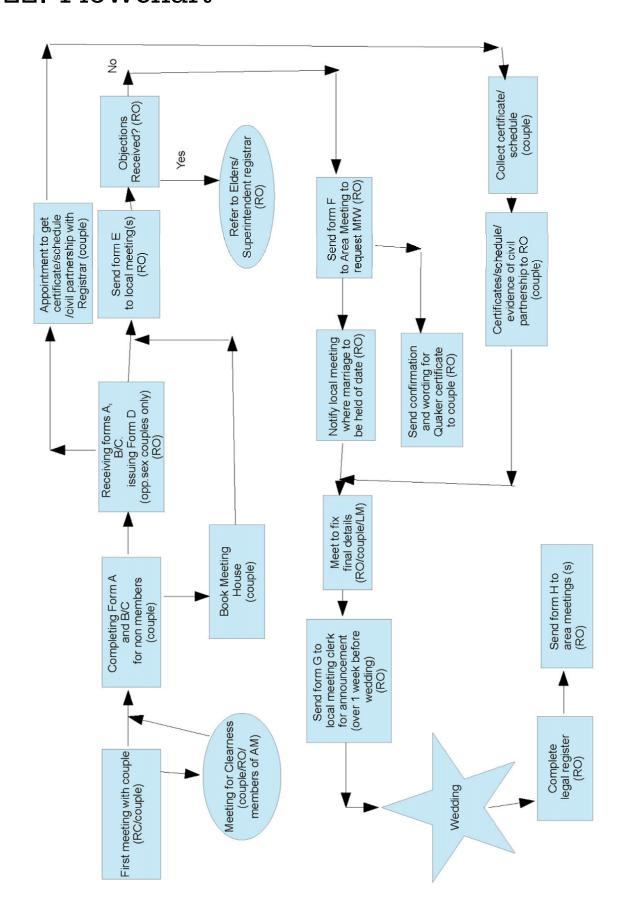
For ink

01440 703303

Guide for Authorised Persons

www.gov.uk/government/publications/a-guide-for-authorised-persons

22. Flowchart



23. Sample completed forms



This section shows the completed forms, registers and certificates for a fictional Quaker wedding of Hamish Green (member of Borsetshire Area Meeting) and Florence White (not in membership).

Forms for the marriage itself

A-H	These are the Quaker forms supplied by BYM to all Registering officers. They are available in hard copy or electronically from Graham Spackman or Michael Booth at Friends House (grahams@quaker.org.uk or michaelsb@quaker.org.uk). If the marriage is planned to take place in a location not normally used for a meeting for worship, then please contact Michael Booth for advice on how to give notice in a similar way to how form G is used in Quaker meeting houses.
I	This is the entry in the civil or legal marriage register book.
J	This is the certified copy of the entry in the marriage register book, given to the couple at the time of their marriage. Copies may also need to be supplied at a later if the original has been lost or another copy is needed.
K	This is the wording for the Quaker certificate. Note that there are minor variations to the declaration possible shown in Quaker faith & practice, 16.52–53 and shown on the page after the certificate.

Quarterly return forms (civil)

L	This is the quarterly return form for Borsetshire Area Meeting for the quarter (April–June 2018) in which the Green/White wedding took place. There were no other weddings in the AM in this period. This form is sent to the superintendent registrar for the local authority where the registering officer lives.
M	This is the nil return form for Borsetshire Area Meeting, for the period to the end of 31 March 2018, when no weddings took place in the area meeting? This form is sent to the superintendent registrar for the local authority where the registering officer lives.

Annual returns (Society of Friends)

These are the annual marriage extracts for 2018 for Borsetshire Area
Meeting (where a wedding did take place within the calendar year) and
Brookside Area Meeting (where no marriage took place in the calendar
year). These are sent to Friends House each January.
N E

Marriage according to the usage of the Religious Society of Friends (Quakers) in Britain



Application for a Quaker marriage

To Hamish James Greenand Florence White	
The registering officer who has issued these forms is:	
Name Georgina Fox	
Address 23 The Gardens, Borchester. BZ12 2EE	
Telephone: 01632 960123	
Email address: gfox@anyemaíl.com	
Registering officer of Borchester	Area Meeting

The officer will be pleased to advise or assist you in any matter of procedure connected with the marriage. The forms have been designed for use in England, Scotland and Wales. For civil partnership conversions, and also for marriages in the Isle of Man or the Channel Islands, the registering officer will advise on any differences of procedure.

The Religious Society of Friends (Quakers) has agreed to hold same-sex marriages, and to the conversion of civil partnerships to marriage (wherever legally possible), throughout Great Britain.

Instructions

The Quaker marriage procedure is described in Chapter 16 of *Quaker faith & practice*. It is available online at http://qfp.quaker.org.uk. The most recent version was agreed at Yearly Meeting 2015.

Form A should be completed by both applicants.

Form B/C (Part I) should be completed by any applicant who is not in membership.

Part II of Forms B/C should be completed, when appropriate, in each case by two adult members of the Society who are able to recommend the applicant. The registering officer can advise on this process.

The forms should be returned to the registering officer of the area meeting in whose bounds the marriage will be solemnised. You should allow an absolute minimum of ten weeks before the date of the intended marriage, so that there is time for both the civil and the Quaker procedures to be completed.

You should expect to meet with the registering officer before your application is progressed, and you may be asked to take part in a meeting for clearness as part of your marriage preparations.

Civil notice should not be given until the registering officer agrees that a Quaker marriage can be held.

In order that the marriage may be solemnised in accordance with the law and with the usage of the Society, the couple must:

- apply to the appropriate registering officer for their marriage to be solemnised according to the usage of the Society as outlined above; this is done by completing Form A
- obtain support in writing from two adult Friends for each non-member applicant; this is done by completing Form B/C
- give authorisation (via Form D) to the superintendent registrar for each non-member applicant, at the time when notice of marriage is given. (This is not required in Scotland.) If the registering officer assents to the applicant on Form B/C, Form D will then be issued
- give notice of intention to the (superintendent) registrar and obtain the certificate(s), schedule or licence, which must be sent to the registering officer without delay
- obtain a Quaker Certificate of Marriage, after consulting with the registering officer, to be completed in accordance with *Quaker faith & practice* (16.57–59).

Using Forms E to H, the registering officer will arrange for the necessary public notice of the intended marriage to be given. They will also apply to the appropriate meeting for a meeting for worship to be appointed, and will inform the couple when the meeting for worship for the solemnisation of their marriage has been appointed. Subsequently, they will inform the meeting that the marriage taken place. In England and Wales, the registering officer will complete the civil certificates and report the marriage to the civil authorities. In Scotland, the couple is responsible for informing the civil authorities that the marriage has taken place.

The area meeting, and Britain Yearly Meeting, keep parts of this information permanently as a historical record of marriage.

No fees are payable to officers of the Society in respect of the solemnisation of a marriage but statutory fees may be charged for supplying certificated copies from the marriage register.

These forms need to be completed so that we can ensure that our marriages comply with the regulations for Quaker marriages agreed by Britain Yearly Meeting, which form Chapter 16 of our book of discipline, *Quaker faith & practice*, to which reference should be made for full regulations and instructions. In addition to that chapter, there is a handbook for registering officers, available for download at www.quaker.org.uk/ro, which gives additional information.

Quaker marriage Form A

This form is to be completed and signed in all cases by both applicants, each in the presence of a witness, and to be sent as soon as possible to the registering officer of the area meeting within whose auspices the marriage will take place.



Declaration of intention of marriage

To Borchester			Area Meeting	
I, Hamish James Green		(Full name).	. Gender Male	
Of Stable Cottage, upper Loxley,	Ambridge. BE22 4A ⁻	В		
			(Address)	
Telephone 01632 960144				
Email address hjgreen@anyemai	l.com			
Marital status single	(e.g. single)	Occupation che-	f	
Age at planned date of marriage	9 31	Date of birth 01/	/01/1987	
Child of	Parent one		Parent two	
Parents' full names:	John Arthur Gre	en	Fíona Jane Green	
Occupations:	Doctor		Psychologíst	
Address(es):	Hall End, Borches	ster. BE22 1AE	Hall End, Borchester. BE22 1AE	
Please indicate if deceased				
I, Florence White		(Full name).	Gender Female	
of 12 The Close, Holywell, Borche	ster. BE22 1 AE			
			(Address)	
Telephone 01632 960169				
Email address flowhite@anyemail.	com			
Marital status Single	(e.g. single)	Occupation Agr	ricultural engineer	
Age at planned date of marriage	33	Date of birth 16,	/04/1985	
Child of	Parent one		Parent two	
Parents' full names:	David White		Alison Clare White	
Occupations:	Baker		Teacher (retired)	
Address(es):			33 Chester St, London NW8 9YU	
Please indicate if deceased	The former is dec	ceased		

hereby inform you that it is our intention to take each other in marriage.

It is our wish, if convenient to Friends, that our marriage ma	y be solemnised at a meeting for worship
at Ambridge	Meeting House/ place
on Saturday 28 th April 2018	(Day of the week and full date)
at 11:30	(Time)†
And we both declare that	
we are clear of any other marriage commitments an	d;
 we have reached 18 years of age OR we are at leather this matter with the consent of our parents or guardinary 	, , , , , , , , , , , , , , , , , , , ,
First applicant:	
Signed this Friday 27th October 2017	
Signature of first applicant HJ Green	
Being not in membership OR a member of Borsetshire	
Signature of one adult witness & Craig	
Name and address of witness Alwyn Craig	
Honeysuckle Cottage, Ambridge. BZ22 2AD.	
Second applicant:	
Signed this Friday 27th October 2017	(Full date)
Signature of second applicant F White	
Being not in membership OR a member of	
	Area Meeting (delete as appropriate)
Signature of one adult witness A Macy	
Name and address of witness Adam Macy	
Honeysuckle Cottage, Ambridge. BZ22 2AD	

t If necessary, the day, time and place may be left blank, but in this case particulars should be sent to the registering officer as soon as possible. The place will need to be agreed before any civil notice or other arrangements are made.

Quaker marriage Key facts

For the use of the registering officer



About the couple	Applicant one	Applicant two
Name	Hamish James Green	Florence White
(commonly known	Hamísh	Flo
as)		
Address	Stable Cottage	12 The Close
	Upper Loxley, Ambridge	Holywell, Borchester
	BE22 4AB	BE22 1AE
Telephone	01632 960144	01632 960169
Email	hjgreen@anyemail.com	flowhite@anyemail.com
Correspondence address if different from above		
Telephone		
A member of	BorsetshireA M	A M
Not in membership		Not in membership
Attends meeting	Yes / No	Yes / No
Gender	Male	Female
Nationality, if not UK		
Non-UK citizens may need	to follow additional steps when gi	ving notice to the civil authorities.)
Names and address of clerk details of the meeting neare	— ·	couple does not attend meeting, give
Local meetings for:	Applicant one	Applicant two
(names and	Chris Postlethwaite	Basíl E Frankweiler
contact details of the	Ambridge Meeting Hou.	se, Holywell Meeting House,
clerk or correspondent)	Ambridge. BZ5 1DR	Borsetshire. BZ22 6TJ
s this a civil partnership cor	version? Yes / No	If yes, please contact the Recording Clerk.
s this is an urgent marriage	? Yes / No	If yes, please contact the Recording Clerk.

To confirm in initial discussion with the couple

Has the couple booked the wedding venue (whether Quaker or non-Quaker)?	Yes / No
Date and time of planned marriage confirmed (you may need to check this with wardens)	meeting house s / No
Saturday 28 th Apríl 2018, 11.30	
Place of planned marriage confirmed	Yes / No
Registration district of venue (if not a Quaker venue, see the RO Handbook for	advice)
Ambridge Meeting House, Ambridge. BZ5 1DR	
Has the couple booked any reception venue?	Yes / No
If a meeting for clearness is to be held, record details here:	
Wednesday 15 November 2017, 19.30	•••••
Ambridge Meeting House, Ambridge. BZ5 1DR	
Me, the assistant RO, the two form B/C Friends and an overseer will be to bringing food for us all to have a meal together, and I'm taking fruit juid	_
Is the couple able to prove the end of any previous marriage/civil partnership?	
They need to do so to give notice to the authorities	
Planned marriages in England and Wales	
Date and place of appointment at Register Office for first applicant	
Monday 27 November 2017, Borchester Town Hall. 11am	
and for second applicant same time and place	
Planned marriages in Scotland	
Name of District to which the notice of marriage needs to be given	
Approximate numbers expected at the meeting for worship	
Wording options for the Quaker certificate and declarations discussed and agre	ed
Still to agree on names to be used in the declaration	
Arrangements for providing the Quaker certificate are:	
Hamish's brother is a calligrapher and has offered to provide the certific	

Keeping a record of the Quaker forms

Form A (and B/C if required) sent Monday 23 rd October 2017 (Date)
Form A (and B/C if required) returned <i>Thursday</i> 2 nd November 2017(Date)
Form B/C (first applicant): RO to confirm both counter-signatories are in membership N/R
Form B/C (second applicant): RO to confirm counter-signatories are in membershipYes
Form D issued to first applicant (if not in membership) (Date)
Form D issued to second applicant (if not in membership) Monday 20th November (Date)
Form D is not needed for marriages in Scotland
Form E sent to Ambridge Meeting on 28th November 2017 (Date)
Form E returned 3 rd December 2017 (Date)
Second Form E only required if the couple attend or are members of different meetings.
Form E sent to Holywell Meeting on 28th November 2017 (Date)
Form E returned 11th December 2017(Date)
Objections received/no objections received
Form F. That body that grants permission for the marriage is <code>Borsetshire</code> Area/Local Meeting
(Local meetings can only grant permission for weddings as detailed in <i>Qf&p</i> 16.41)
Form F sent to clerk of <i>Borsetshire</i>
FOITH F Sent to clerk of Borseishure
AM/ LM on 21st December 2017 (Date)
Form F returned Saturday 20 January 2018(Date)
AM/LM on 21st December 2017 (Date) Form F returned Saturday 20 January 2018
$AM/LM \ on \ 21st \ December \ 2017 \ \ (Date)$ Form F returned $ Saturday \ 20 \ January \ 2018 \ \ (Date)$ Meeting for worship appointed for $ Saturday \ 28^{th} \ April \ 2018 \ \ (Day/date/time)$ at $ Ambridge \ Meeting \ House, \ Ambridge \ BZ5 \ 1DR \ \ (Place)$
AM/LM on 21st December 2017
AM/LM on 21st December 2017
Form F returned Saturday 20 January 2018
AM/LM on 21st December 2017

Final preparations with the couple

Superintendent Registrar's Certificate(s)/Marriage Schedule received
Wording options for the Quaker certificate and declarations confirmed
Quaker Certificate of Marriage received / checked
How will it be brought to the meeting?
Other matters (including elders, certificate 'monitors', leaflets, names of initial witnesses):
Final Quaker administrations
Details of marriage entered on quarterly returns 2 nd July 2018 (Date)
(England and Wales only, but not for civil partnership conversions, remember to send back the authorities 'blues' with the quarterly return)
Details of marriage entered on Annual Extracts of Marriage 2 nd July 2018 (Date)
Annual extract of Marriage sent to Friends House 3 rd January 2019 (Date)
(All marriages and civil partnership conversions should be entered)
Date the paperwork can be destroyed January 2024
(five full years after the end of the calendar year of the marriage)

Quaker marriage Form B/C



Part I

This part of the form should be completed by an applicant who is not in membership. Otherwise it should be left blank. The applicant should obtain the written recommendation of two adult members of the Society on Part II (overleaf). The registering officer can help with this, if required. The whole form should then be returned, together with Form A (and a second Form B/C if applicable) to the registering officer of the area meeting within whose bounds the marriage will take place.

Application by someone not in membership

To Borsetshire	Area Meeting
I, Florence White	(Full name)
hereby declare that I wish to be married according to	
and if permission so to do be granted, I undertal regulations of the Society.	se to comply in all respects with the marriage
Signed on Wednesday 15 th November 2017	(Full date)
F White	Signature of applicant

Quaker marriage Form B/C

Statement of support



Part II

This part of the form should be completed and countersigned by two adult members of the Society of Friends, neither of whom should be a close relative of either of the couple (*Qf&p* 16.27). They should, either separately or together, have discussed the application with the applicant and be satisfied that the applicant is in unity with the Society's testimony as to the nature of marriage (see *Quaker faith & practice* chapters 16 and 22).

otatomont or oupport			
We agree that permission to be married according	to our usage may suitably be granted to		
Florence White(Full nai			
with whom we have discussed this request. We with the Society's testimony as to the nature o	e are satisfied that the person named is in unity of marriage.		
•			
Name Alex Johnson			
Telephone <i>01632 960196</i>	Emailajohnson99@anyemail.com		
Member of <i>Borsetshire</i>	Area Meeting		
Signed Sarah Clark			
Name Sarah Clark			
Address Kigh Street, Penny Kassett. B 333 557	\mathfrak{W}		
	Email sarahclark77@anyemail.com		
Member of Bozselshive	Area Meeting		

Quaker marriage Form D Marriage in England and Wales according to the usage of the Religious Society of Friends



Registering officer's certificate, as required by the Marriage Act 1949 s.47(2)(b), to be produced by, or on behalf of, a non-member on giving the required notice to the superintendent registrar.

Certificate

I hereby certify that Florence White(Name	ne)
is duly authorised under the general rules of the Religious Society of Friends to marry	
Hamish James Green (Name) according to the usage of the said Society	∍ty.
Signed this Monday 20th November 2017 (Full date	ıte)
G. Fox (Georgina Fox)(Name and signature	ıre)
Registering officer of *Borsetshire*	ing
Note that no certificate is able, or required, to be issued for a member of the Society of Friends getting married.	ing
A certificate is not required/has also been issued (delete as required) for the person they are planning to marry.	ing

Quaker marriage Form D Marriage in England and Wales according to the usage of the Religious Society of Friends



Registering officer's certificate, as required by the Marriage Act 1949 s.47(2)(b), to be produced by, or on behalf of, a non-member on giving the required notice to the superintendent registrar.

Certificate

I hereby certify thatis duly authorised under the general rules of the R	eligious Society of Friends to marry
	(Name) according to the usage of the said Society.
Signed this	(Full date)
	(Name and signature)
Registering officer of	Area Meeting
Note that no certificate is able, or required, to be is married.	sued for a member of the Society of Friends getting
A certificate is not required/has also been issued (o to marry.	delete as required) for the person they are planning

Quaker marriage Form E Application for public notice of intention of marriage



To the clerk or correspondent of Ambridge Local Meeting
Part I
Please would you ensure that the following Notice of intention of marriage (overleaf) is read out at the close of the next usual meeting for worship to be held (<i>Qf&p</i> 16.31). If more than one meeting is regularly held each week, then consult the registering officer. This is to comply with the law and the Quaker marriage regulations of Britain Yearly Meeting. It informs Friends that there is an intention of marriage of which the details are set out in the notice.
Notice has to be read out at the meetings to which each of the couple belong (or attend if not in membership). Where one of the people getting married does not attend meeting for worship, then notice has to be given at their nearest meeting.
Proper public notice of the intended marriage needs to be given at the meeting, and you need to certify that this has been done on Part III of this form, which should be returned to me as soon as possible.
If you have any questions about what to do, please contact me.
Signed G Fox
Name Georgina Fox
Telephone 01632 960123 Email gfox@anyemail.com

Registering officer of Borsetshire...... Area Meeting

Quaker marriage Form E Application for public notice of intention of marriage



Part II

Notice of intention of marriage
Friends,
There is an intention of marriage between
Hamísh James Green
of Stable Cottage, Upper Loxley, Ambridge. BE22 4AB
a member of Borsetshire
Area Meeting / not in membership (delete as appropriate)
Florence White
of 12 The Close, Holywell, Borchester. BE22 1AE
a member of
Area Meeting / not in membership (delete as appropriate)
If any person has anything to object, timely information should be given in writing to
Georgina Fox(Name)
Of 23 The Gardens, Borchester. BZ12 2EE
(Address)
Registering officer of BorsetshireArea Meeting

Part III

Certificate of public notice

To the registering officer:

The above notice of intention of marriage was given at the close of meeting for worship at

**The above notice of intention of marriage was given at the close of meeting for worship at

**The above notice of intention of marriage was given at the close of meeting for worship at

**The above notice of intention of marriage was given at the close of meeting for worship at

**The above notice of intention of marriage was given at the close of meeting for worship at

**The above notice of intention of marriage was given at the close of meeting for worship at

**The above notice of intention of marriage was given at the close of meeting for worship at

**The above notice of intention of marriage was given at the close of meeting for worship at

**The above notice of intention of marriage was given at the close of meeting for worship at

**The above notice of intention of marriage was given at the close of meeting for worship at

**The above notice of intention of marriage was given at the close of meeting for worship at

**The above notice of intention of marriage was given at the close of meeting for worship at

**The above notice of intention of marriage was given at the close of meeting for worship at

**The above notice of intention of marriage was given at the close of meeting for worship at

**The above notice of intention of marriage was given at the close of meeting for worship at

**The above notice of intention of marriage was given at the close of meeting for worship at

**The above notice of intention of marriage was given at the close of meeting for worship at the close of the close of meeting for worship at the cl

Quaker marriage Form E Application for public notice of intention of marriage



To the cierk or correspondent of HolywellLocal Meeting
Part I
Please would you ensure that the following Notice of intention of marriage (overleaf) is read out at the close of the next usual meeting for worship to be held (<i>Qf&p</i> 16.31). If more than one meeting is regularly held each week, then consult the registering officer. This is to comply with the law and the Quaker marriage regulations of Britain Yearly Meeting. It informs Friends that there is an intention of marriage of which the details are set out in the notice.
Notice has to be read out at the meetings to which each of the couple belong (or attend if not in membership). Where one of the people getting married does not attend meeting for worship, then notice has to be given at their nearest meeting.
Proper public notice of the intended marriage needs to be given at the meeting, and you need to certify that this has been done on Part III of this form, which should be returned to me as soon as possible.
If you have any questions about what to do, please contact me.
Signed G Fox
Name Georgina Fox
Telephone 01632 960123 Email gfox@anyemail.com
Registering officer of Borsetshire Area Meeting

Quaker marriage Form E Application for public notice of intention of marriage



Part II

Notice of intention of marriage
Friends,
There is an intention of marriage between
Hamísh James Green
of Stable Cottage, Upper Loxley, Ambrídge. BE22 4AB
a member of Borsetshire
Area Meeting / not in membership (delete as appropriate)
Florence White
of 12 The Close, Holywell, Borchester. BE22 1AE
a member of
If any person has anything to object, timely information should be given in writing to
Georgina Fox(Name)
of 23 The Gardens, Borchester. BZ12 2EE
(Address)
Registering officer of BorsetshireArea Meeting

Part III

Certificate of public notice

To the registering officer:

To the registering officer.
The above notice of intention of marriage was given at the close of meeting for worship at
Holywell local meeting
on Sunday 10th December 2017(Day of the week and full date
Signed B. E. Frankweiler
Clerk, or other Friend by whom the notice was given, of Holywell
Confirmation that this has been read out can be supplied to the registering officer by email, but the original does need to be returned to the registering officer by hand or by post.

Quaker marriage Form F Request for appointment of meeting for worship



This is an agenda item for the next business meeting (Qf&p 16.41-43).

If no such meeting is planned before the date of the marriage, then please refer to *Quaker faith & practice* 16.44/16.45 for how to make decisions between meetings.

Part II of this form should be completed and the whole form returned to the registering officer.

п	_	1	
$m{-}$	2	ГТ	
	ч		

To the clerk of <i>Borsetshire</i>	Area/ Local Meeting
There is an intention of marriage between	
Hamísh James Green	
of Stable Cottage, Upper Loxley, Ambridge BE22 4AB	
a member of <i>Borsetshire</i>	Area Meeting / not in membership
and Florence White	
of 12 The Close, Holywell, Borchester. BE22 1AE	
a member of	Area Meeting / not in membership
and it is desired, if the meeting agrees, that this marriage may be	e solemnised at
Ambridge	Meeting House (or other place)
on $Saturday\ 28^{th}\ {\cal A}pril\ 2018$ (day of the week and full dat	re) at: 11.30 (Time)
This is to ask whether a meeting for worship can be appointed to time by arrangement with the couples.	be held at this time, or at any other
Signed G. FoxName: Georgina Fox	Date 21/12/2017
of 23 The Gardens, Borchester. BZ12 2EE	
Telephone $o1632\ 960123\$ Email $gfox@anyema$	íl.com
Registering officer of Borsetshire	Area Meeting
Part II Confirmation of appointment of mo	eeting for worship
This is to certify that by our minute number 2018/007	a meeting for worship for the
solemnisation of the above marriage has been appointed to be h	eld at
Ambridge	Meeting House/or other place
on Saturday 28 th April 2018(Day of the week and full da	ate) at: 11.30 (Time)
Signed J. WoolmanDate Saturday 20 th January 2018	
Clark of Reseatching	Area/Local Meeting

Quaker marriage Form F Request for appointment of meeting for worship

Part III



This confirmation can be passed to the registering officer by email in the first instance, but this whole form should be returned to them.

. 4
То:
Hamish James Green and Florence White
Dear Friends,
I am glad to inform you that <i>Ambridge</i> Meeting has agreed to hold a
meeting for worship for the solemnisation of your marriage at Ambridge
28 th Apríl 2018(full date) at:11.30(Time)
Please make sure that I receive the civil paperwork from you in good time before the marriage
If we have not already done so, we need to agree the wording of the Quaker certificate as soon as
possible.
Signed G. Fox
Registering officer of Borsetshire Area Meeting

The wording of this part of Form F can be used as a basis for a letter or email to the couple.

Quaker marriage Form G Request for public notice of meeting for worship



Part I

To the clerk of Ambridge Meeting
Please would you read out the following notice to comply with the law and the Quaker marriage regulations of Britain Yearly Meeting. If you have any questions about what to do, please contact me
A meeting for worship for the solemnisation of marriage between
Hamísh James Green
and Florence White
has been appointed to be held at Ambridge
Meeting House
on Saturday 28th April 2018(Day of the week and full date) 11.30(Time)
Friends and attenders are hereby invited to attend this public meeting for worship.
Signed G. FoxName: Georgina FoxDate 15/04/2018
Registering officer of BorsetshireArea Meeting
Address 23 The Gardens, Borchester. BZ12 2FF
Public notice of the above appointed meeting for worship must be given at the place at which it is to
Public holice of the above appointed meeting for worship must be given at the place at which it is to

Public notice of the above appointed meeting for worship must be given at the place at which it is to be held at the close of the usual meeting for worship last held there before the day of solemnisation (*Qf&p* 16.47). If more than one regular meeting for worship is held each week, please contact the registering officer for advice.

Part II

Confirmation of the public notice of meeting for worship

To the registering officer of Borsetshire	rea Meeting
This is to confirm that public notice of the above meeting for worship has been given in with 16.47 of <i>Quaker faith & practice</i> .	accordance
Signed C. Postlethwaite	
Clerk, or other Friend by whom the notice was given, of <i>Ambridge</i>	Meeting

The registering officer can be informed that the notice has been read out by email, but the form does need to be returned to them.

Quaker marriage Form H

Certificate of accomplishment

For the area meeting that is responsible for the marriage



When the marriage has been solemnised and duly registered the registering officer shall report it to the area meeting. The area meeting shall record by minute the receipt of such report with particulars of the membership of the couple, and the date and registration of the marriage. In cases where either of the couple is a member of an area meeting other than the one under the auspices of which the marriage has taken place, the registering officer of the area meeting responsible for the marriage shall report it to the clerk of each such area meeting, which shall similarly record the particulars of the marriage by minute. (*Qf&p* 16.63).

To the clerk of Borsetshire	Area Meeting
I hereby certify that the marriage between	
Hamish James Green	
a member of Borsetshire	
Area Meeting	/ not in membership (delete as appropriate)
and Florence White	
a member of	
	/ not in membership (delete as appropriate)
was solemnised at Ambridge	Meeting House/place
on Saturday 28 th Apríl 2018	(Day of the week and full date)
at:11.30	(Time) and has been legally registered.
Please minute that this marriage has taken place at the minute to the registering officer.	e next area meeting and send a copy of the
This certificate should be kept with the minutes.	
Signed <i>G. Fox</i> Name: <i>Georgina Fox</i>	Date 28.04.2018
Registering officer of Borsetshire	Area Meeting

Quaker marriage Form H

Certificate of accomplishment

To report to another area meeting that one of their members has had a Quaker marriage.




When the marriage has been solemnised and duly registered the registering officer shall report it to the area meeting. The area meeting shall record by minute the receipt of such report with particulars of the membership of the couple, and the date and registration of the marriage. In cases where either of the couple is a member of an area meeting other than the one under the auspices of which the marriage has taken place, the registering officer of the area meeting responsible for the marriage shall report it to the clerk of each such area meeting, which shall similarly record the particulars of the marriage by minute. (*Qf&p* 16.63).

Note to self: I don't need to	use this form. Georgina Fox
To the clerk of	Area Meeting
I hereby certify that the marria	
a member of	
a member of	Area Meeting / not in membership (delete as appropriate)
was solemnised at	Meeting House/place
on	(Day of the week and full date)
at:	(Time) and has been legally registered.
This certificate should be kept	with the minutes.
Signed	Name: Date
•	
Redistering officer of	Area Meeting

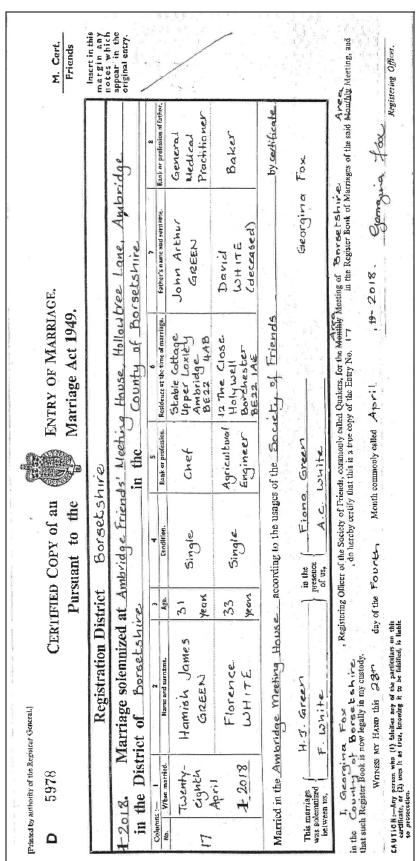
Entry in the civil marriage register

This will be signed by the couple, their witnesses and the registering officer. The entry should be made in both civil marriage registers. Note the pencil writing in the left hand margin making it clear what names the signatures represent.



Certified copy of the entry in the civil marriage register

This is what many people will call the marriage certificate.



Sample wording of the Quaker certificate of marriage

Fuller descriptions of the different options available to a couple can be seen in section 5.1

Certificate of marriage

Hamish James Green, son of John and Fiona Green, and Florence White, daughter of David and Alison White, having made known their intention of taking each other in marriage and public notice of their intention having been given, the proceedings were allowed by the proper officers of Borsetshire Area Meeting of the Religious Society of Friends.

This is to certify that for the solemnisation of their marriage, Hamish Green and Florence White were present at a duly appointed public meeting for worship of the Society at Ambridge Friends Meeting House, Hollowtree Lane, Ambridge, this twenty-eighth day of fourth month of the year two thousand and eighteen.

Taking each other by the hand,

Florence declared:

Friends, I take this my friend, Hamish Green, to be my husband, promising, through divine assistance, to be unto him a loving and faithful wife, so long as we both on earth shall live.

and Hamish declared:

Friends, I take this my friend, Florence White, to be my wife, promising, through divine assistance, to be unto her a loving and faithful husband, so long as we both on earth shall live.

In confirmation of these declarations they have in this meeting signed this certificate of marriage.
We having been present at the above marriage have also subscribed our names as witnesses the day, month and year above written.

Quarterly return: front

			Borsetshire	iire				the original entry.
gMari	2018 Marriage solemnized at Ambridge Friends Meeting House, District of Borsetshive	Ambrid	ge Friends	Meeting Hos	7 .	Hellow tree Love, Awbridge in the	e. in the	
-	•		-	W1	4	F	4	
When marked	Nazie and surusine	Age	Condition	Mank or profession.	Residence at the time of marriage	Pather's outer and sumanne	Kurk or profession of father	
Twenty- eighth	Hamish James GREEN	3-1-	Single	Chef	Stable Cottage Upper Loxiey Ambridge 12 448	John Arthor GREEN	General Usalical Prachitioner	
April 2018	Florence WHITE	3.5 Raw	Single	Agricultural Engineer	12 The Close Holy Well Bookhester 8622 146	David WHITE (deceased)	Baker	
in the . Am.	Married in the Amberidge Meeting House	Han	S.P Wepin	dring to the issages of the	wounding with inages of the Society of Friends by certificate	indsby.certif	cate	
This marriage was sukmitted between us,	H.J. Green F. WHite		in the presence of us,	Fiona Green A.C. White	ireen Ite	Georgina Fox	X.	
Marriage solen District of	nrized at			in the	in the		in the	
Culanuse-	e3	m	ਜ	u:	٠	7	8	
When partied	Namo and suttoune	Age	Condition	Kink if profession	Residence at the time of marriage	Father's name and surname	Rank or profession of father	
Married in the		3000	80201	rdog to the wages of the	we condumy to the reages of the	by	CO. Ex. Co. Lune out press the street	
This marriage was solemaized between 118,		8 8 8	in the presence of us,					8
			SEE OTHER SI	SEE OTHER SIDE FOR FORM OF CERTIFICATE	SEE OTHER SIDE FOR FORM OF CERTIFICATE			

Quarterly return: reverse

	Registration District of	an Distri		Borsetshire	19	9				
		Marria	Marriage solemnized at	ıt.						in the
	District	of	0	essesses.	2000,000	er er reneralista bet er er er er er	in the	CONTRACTOR DO CONTRACTOR CONTRACTOR	District of	chardeness.
	Columns	1	2		r)	4	s	ч	r	30
	No. When	When maniod	Name and surrante		Age	Condition	Runk or pastession	Residence at the time of marriage	Halber's Outre and sumanne	Rank or profession of father
							100			
,	Married in the .				1	acondi	and to segment and of ging		ye of the unique of the	
	This number was solemoized between us.	<u></u>		5 24 25		in the presence of us,				The second second
	District of	Marriag of	Marriage solemnized at strict of				in the		od at in the	in the
	Colomopo-	1			~	4	v:	•	r	
	No. When	When married	Name and surname	-	Age	Condition	Runk or profession	Resulence at the time of martialge	Father's teams and ammanie	Rank or profession of father
	Married in the		0.0000000000000000000000000000000000000	200000000000000000000000000000000000000	08000000	HCCURATION CONTRACTOR	recording to the usages of the		the following form of the control of	and a section of the
	This micrage was colemnized between us.	نہن		***************************************		nuthe presence of us.				-
2.	1. G.C. In the Count. Winters any hamed this	My of B	i. Georgina Fox and Residenting in the County of BorsetShire as inverse conty so manifered, made in the Marriage Register Books of the contributer Attenting Whiters my hand the 15th inspect the Serventer	in could Month	Registering do increty ce said Mouthly Mering Se Yen EN	Registering Office of the Society of French, community on ab increby certify that the Society of French, comparing one interfering Area Meeking.	Officer of the Society of French, community entited Quake Thy that the foregoing comprising. One our y Area Meeting	is, for the Monthly-Montage of members of 17	Area Weeting of B	Borsetshire, worming of the

Quarterly return: for no marriages

These forms are provided by the local registration service.

REGISTRATION OF MARRIAGES

REGISTERING OFFICER'S 'CERTIFICATE OF NO REGISTRY' (Pursuant to the Marriage Act, 1949)

Registration District of Borsetshire
I, the undersigned Registering Officer of the Society of Friends, commonly called Quakers, for
Area the Monthly Meeting of Borsetshire DO HEREBY CERTIFY
Area. that no marriage has been registered in the marriage register books of the said Menthly Meeting
during the guarter ended 31st March 2018
The number of the last entry recorded in the register books prior to that period is
Witness my hand, this 1st day of April 2018
Georgine Tox Hogistoring Officer
NOTE - This Cortificate is to be filled up with reference to the three months ending the last day of March, June, September, or December, and is to be signed and sent during the first filteen days of April, July, October, or January, as the case may be, to the Superintendent Registrar of the District assigned by the Registrar General to the above-mentioned Registering Officer. (Marriage Act, 1949, Section 57.)
Friends' Nil

24 Sample introductions to a wedding

On the following pages are a number of different sample introductions that you might like to adapt and use at a Quaker marriage.

Welcome and introduction to Quaker wedding

(Local elder)

On behalf of the Borsetshire Area Quaker Meeting, may I extend a very warm welcome to everyone here this afternoon on this happy occasion. **First some practicalities**: In the unlikely event of an emergency, the fire exits are through front door you came in by and assemble on the common opposite, or if that way is blocked, turn right and out of the back doors into the garden and assemble at the far end of the first part. Toilets are near the front doors on the left.

There is no smoking anywhere in the building, Please go to the pavement at the front of the building if you need to smoke. There is an induction loop for people with hearing aids, who will need to switch their aids to the T setting. When moving around this room later, please be aware of the step at the sides and three at the front. Please switch off mobile phones and refrain from photography until after the meeting, when you are very welcome to take pictures. **Children** are very welcome to stay, but if they make it clear they would rather be elsewhere, the garden is outside to the right, and also a small room is available where their carer can entertain them. Hopefully, they can be persuaded to stay at least until lan and Adam have made their declarations, so everyone here can witness to their marriage and sign the certificate afterwards.

(Registering officer)

As many people here may not have experienced a Quaker meeting for the solemnisation of marriage before, let me, as the Quaker registering officer, give a few words of explanation of what is going to happen.

Like all Quaker meetings for worship, our meeting today is based on silence, since it is our custom to wait quietly, hoping to become more aware of the promptings of love and truth in our hearts. This quiet may be deepened if anyone feels strongly moved to speak in a way that will contribute. There is a pause for reflection between contributions.

The basis of a Friends marriage remains the same as in the early days of the Society. The couple, together with their friends, gather in worship. With their declaration they take each other freely and equally as life-long partners, committing themselves to joining their lives together in loving companionship, asking God's blessing on their union. (*Qf&p* 16.04)

Early in the meeting after a period of silence, and when they feel it is right, Ian and Adam will take each other by the hand, and stand to make their simple, solemn declarations to each other, which constitutes their spiritual and legal marriage. They have chosen to exchange rings at this point. (?) I will then ask them and two witnesses to sign the marriage certificate on the table. I will then read this out, and after the close of the meeting, you will all be invited to sign as witnesses.

We will then return to silence, and during this time, all are invited to support Ian and Adam with spoken or silent or even sung words, prayers or readings and wishes for their future together. Please stand if you can, speak as clearly as you can and be mindful of allowing time for other contributions.

The meeting will last between 45 and 60 minutes, its end being signified by the elders sitting...shaking hands – and then everyone is encouraged to greet their neighbours likewise.

After (assistant registering officer)

The registering officer will retire to another room to record the marriage in the marriage registers, and will be joined in about 10 minutes by Ian and Adam and their 2 chosen witnesses.

Tea, coffee and light refreshments will be served upstairs to all shortly. They can be brought down and into the garden, but please keep them away from the certificate. There is also a stairlift on the stairs nearest to the toilets.

Please be sure to sign the certificate, using the non-fade pen provided.

Introduction for wedding

On behalf of Borsetshire Area Quaker Meeting of the Religious Society of Friends and of Ambridge Local Meeting Friends, as registering officer I welcome you all to this meeting for worship specially appointed for the solemnisation of the marriage of Florence and Hamish.

Whenever we have guests and visitors joining us who may not be used to Quaker ways, say at a wedding, we think it could be helpful to have a few words of introduction. Other churches use the word 'service'; Quakers speak of a 'meeting for worship', and we are about to meet for worship. Other churches use set hymns, prayers and readings; Quakers meet in silent expectation for the Spirit to prompt them to speak or act. In other churches services are led by a minister or priest; Quakers believe anyone can be inspired to minister, whoever they are and whether or not they are actually a Quaker. Ministry is usually something shared to edify or bless those present but it can equally include solemn marriage commitments, like today.

We believe a uniting in marriage is wholly and solely God's work. The couple who are called to be married have full authority to wed each other; they do not need any minister or priest to make it official. We, all of us, are simply witnesses to what the couple say then sign their names to.

We shall enter into worship today after I have finished this introduction, and the meeting will last approximately 45 minutes. In the course of the meeting for worship Florence and Hamish, when they are ready, will take each other's hand and make their declarations. (They will then exchange rings). After that, in keeping with Quaker tradition, they will both formally sign the certificate that is on the table before them and their two principal witnesses will also sign confirming what has taken place. I shall then read the certificate aloud for all to hear. All that completed, they will be fully married but the meeting for worship will continue and we hope anyone who feels moved to speak will share what is on their heart.

There are elders appointed for the meeting, and when they discern the time is right they will close the meeting with a handshake. At that point there will be an announcement about what happens next, but you need to be aware that the couple, the two witnesses and I shall need to move without delay from the meeting house to ... for the legal part of the proceedings.

Introduction to the Quaker meeting for worship

Thank you to ... and the musicians for leading us in those hymns and prayers

We will now move into the silence of a Quaker meeting for worship to solemnise this marriage.

It is good to allow a little time for the meeting to settle. As we enter the silence together we can become closer to one another and to God. If you are unfamiliar with Quaker ways you may find it helpful to pray silently for Florence and Hamish or just to hold them supportively in your thoughts. We might also remember that, in George Fox's words 'the right joining in marriage ... is the Lord's work, and we are but witnesses'.

When Florence and Hamish are ready, they will stand, take one another by the hand and make their solemn declarations of marriage to each other. This is the point at which they are married.

After this, when the time seems appropriate, they will sign the Quaker marriage certificate in confirmation of their declarations. Two witnesses will also sign. I will read the certificate aloud. These elements: the declarations, followed by the signing and reading of the certificate in the gathered meeting are the essential components of a Quaker wedding.

After Florence and Hamish have exchanged their vows, the meeting will continue. During this time anyone who feels moved to may speak in 'ministry'. If you feel called to speak it is helpful, if you can, to 'stand up, look up, and speak up' so that all may hear you. It is also helpful if contributions are brief, and if there is a period of silent reflection between them.

The meeting for worship formally finishes when the elders shake hands. We anticipate that the meeting will last for about thirty minutes.

We hope that, in the silence, and in any vocal ministry, Florence and Hamish will feel, like Thomas and Mary Ellwood in 1669 and many other couples since, "the Lord with us and joining us, the sense whereof remained with us all our lifetime, and was of good service and very comfortable to us on all occasions."

The marriage of partner one and partner two

Friends, I am very happy to welcome you all to Ambridge Friends Meeting house for this special meeting for the marriage of Sophie and Erin.

A few words of introduction to Quaker marriage might be helpful. Our marriage arrangements are not the same as a standard church wedding, but the promises made are fully recognised by the State, and just as binding. The moment the promises have been made, Sophie and Erin will be legally married.

George Fox was the founder of the Society of Friends (which is the proper name for the Quakers). In 1669 George Fox said:

"For the right joining in marriage is the work of the Lord only, and not of the priests or the magistrates; for it is God's ordinance and not man's; and therefore Friends cannot consent that they should join them together; for we marry none; it is the Lord's work, and we are but the witnesses."

As witnesses, we are all here to ask God's blessing on the marriage of Sophie and Erin and to support them in their marriage.

Quaker meetings are based on silent worship and communion with the Divine Spirit, in which there is opportunity for spoken ministry arising from that communion and from the life of the meeting. Today during our meeting, Partner 1 and Partner 2 will make their promises. After they have done so, the meeting will continue in silent worship – but any person here, whether a Quaker or not, may speak in ministry. This ministry may simply be words of support or encouragement for Sophie and Erin. Everyone will contribute anyway simply by being here and supporting Sophie and Erin in silence.

Towards the end of the meeting, I as registering officer will ask Sophie and Erin to sign the wedding certificate, which will also be signed by two witnesses. I shall then read the certificate to the meeting. After the certificate has been read we shall resume silent worship until the end of the meeting is signified by the Elders shaking hands.

At the end of the meeting, Sophie and Erin, the two witnesses, the assistant registering officer Georgina Fox, and myself will withdraw to complete the signing of the civil marriage registers. You are asked to remain here while this is being done, and during that time you are asked to sign the Quaker marriage certificate as witnesses to Sophie and Erin's marriage. This is a tradition that has lasted through the centuries, started when the State did not recognise Quaker weddings. The Quaker marriage certificate will be treasured by Sophie and Erin as a record of this day.

When the signing is complete you are all invited to stay for light refreshments.

The taking of photographs is not appropriate during the meeting for worship, and we would also ask you not to use any confetti anywhere in the building or grounds. If you have a mobile phone with you, could you now please check it is switched off.

We will now continue in silent worship.

Welcome

Good afternoon friends and a very warm welcome to Ambridge meeting house and to this very happy occasion, the marriage of Arnold and Doris. It is lovely to see so many people here to witness and celebrate this joyful time.

As I expect many of you will not have attended a Quaker wedding before, I would just like to say a few words about Quaker weddings and to explain what will happen.

My name is Georgina Fox and I am the registering officer for the local Quakers. My role is to ensure that all the legal requirements are fulfilled and to facilitate the Quaker process. In a Quaker wedding, no one marries the couple; they marry each other in a very simple ceremony. We are all the witnesses. Quaker worship is based largely on silence, with spoken contributions from any who feel called to speak. Please could we start with a period of silence. When Arnold and Doris are ready, they will stand and make their promises to each other. Following this, they, their witnesses and I will move to the table and sign the Quaker marriage certificate, which I will then read out loud.

After this, anyone who feels they would like to speak is welcome to do so. Please stand to do this if you are able and speak clearly. It is good to have a short period of silence between each spoken contribution. The close of the meeting will be signalled by the elders shaking hands, and we will then all shake hands with the people near us.

Please don't take photos during the ceremony; there will be an opportunity afterwards. Children are very welcome to be present throughout but if your child becomes restless, there is childcare in the Quiet Room.

At close of meeting

Please remain in your seats to allow for photos to be taken.

After this Arnold and Doris, their witnesses and I will adjourn to another room to sign the civil register. It is a Quaker tradition that all who are present at the marriage sign the Quaker marriage certificate as witnesses not only to the ceremony but also to their continued concern for the success of the marriage. While we are signing the civil register, could you please all sign the Quaker certificate. Please use the pens and ink provided as the ink is registrars' ink that does not fade. There will be friends to facilitate the process of signing.

Afterwards there is tea and cake for everyone in the lecture room, so please go and help yourself. There will also be more photo opportunities.

Welcome

A very warm welcome to Ambridge Friends Meeting house, as we meet together to witness the marriage of Dougal and Geraint. A particularly warm welcome to their families – I know some of you have travelled a long way to be here!

There is no fire drill planned, so if the fire alarm should sound, please remain seated, and the elders will give instructions about how to evacuate the building. There are two fire escapes from the top of the landing, one via the main stairs and the other via the door opposite this room. I should also remind you, while on the subject of housekeeping arrangements, to make sure you don't have your mobile phones switched on. Also, do take plenty of photos afterwards, but please don't take any during the meeting for worship.

Children are very welcome to stay in the meeting room, but if they become restless and need a change of scene, the room across the landing is available for you to use, with toys and colouring materials. You are welcome to bring children back in later on if you like.

The meeting for worship for marriage will last about an hour, during which time we will uphold Dougal and Geraint in silent worship. We will settle into silence and then, when they are ready, Dougal and Geraint will take each other by the hand and make their marriage declarations to each other. At that point, they will be married. They and their two witnesses will then sign the Quaker marriage certificate.

After this, anybody present may offer ministry, and as is the custom in a Quaker meeting for worship, a period of silence should be left after each ministry to allow for reflection. If you are moved to minister, please stand and speak clearly.

Towards the end of the meeting for worship, I will read aloud the Quaker marriage certificate.

Our elders, Sarah and John, will close the meeting for worship by shaking hands, and then after we have all shaken hands with the people sitting next to us, they will invite everyone present to come and sign the Quaker certificate.

Now let us settle into silence as we share this very special occasion of A and B's marriage.

Introduction to wedding

"For we marry none, it is the Lord's work, we are but witnesses."

George Fox, founder of Quakers, 1669

As we welcome you to this meeting for worship and we witness the marriage of Elsie and Joan, I would like to briefly say what will happen this afternoon. When I have finished speaking we will settle into silent worship. When they feel the time is right, Elsie and Joan will rise and make their declarations to each other. And at that point, they are married. After the declarations, we will settle back into silent worship. If during this time anyone present feels they wish to speak, to minister, then please feel free to rise and speak. It is helpful to leave some space between spoken contributions to allow all to reflect.

The meeting will last around 45 minutes. Towards the end of the meeting, Elsie and Joan, and their two main witnesses will sign the Quaker marriage certificate on the table there. It sets out exactly what has happened. I will read it out, and we will then settle back into worship until the elders close the meeting by shaking hands. After the meeting, everyone who was present when the declarations were made are invited to sign the certificate, both as witnesses to the marriage but also because Quakers believe that marriages take place under the care of the meeting. That is, this local Quaker meeting in which the marriage takes place, but also under that care of everyone who is present in this meeting for worship. We all pledge to support Elsie and Joan in their future life together.

A couple of practicalities. Children are very welcome in Quaker meetings. However, if any parent does wish to take their child out at any point, there is a delightful garden where they can play. Just to say, however, that the babbling of babies does not disturb a meeting at all! What does disturb the meeting for worship is mobile phones (so please make sure yours is off!). Photography too, so we ask that there is no photography or videoing during the meeting. However, at the end – after the elders have shaken hands and before you sign the certificate – Elsie and Joan will stay in place for a while so that photos can be taken.